

Print ISSN: 2423-673X

Online ISSN: 2423-6721



# Experimental Investigation and Thermodynamic Modeling in Liquid-Liquid Equilibrium of Water + Propionic Acid + Cyclic Alcohols at T= 303.2, 313.2, and 323.2 K

# Faezeh Shahbazi 💿, Majid Mohadesi \* 💿

- 1. Department of Chemical Engineering, Faculty of Engineering, Kermanshah University of Technology, Kermanshah, Iran. E-mail: faezeh.shahbazi@smail.kut.ac.ir
- 2. Department of Chemical Engineering, Faculty of Engineering, Kermanshah University of Technology, Kermanshah, Iran. E-mail: m.mohadesi@kut.ac.ir

ARTICLE INFO	ABSTRACT
Article History: Received: 06 November 2021 Revised: 02 January 2022 Accepted: 04 January 2022	Propionic acid extraction is of economic and environmental importance. In the present study, the liquid-liquid equilibrium data of the ternary system of water + propionic acid + cyclic alcohols (cyclopentanol and cyclohexanol) was obtained at 303.2, 313.2, and 323.2 K temperatures. Phase behavior of type-1 has been observed for studied systems. The Hand and Bachman equations confirm the validity of the measured data. For correlation of
Article Type: Research Keywords: Liquid Extraction, LLE, NRTL and UNIQUAC, Propionic Acid, Thermodynamic Models	liquid-liquid equilibrium data, the NRTL and UNIQUAC thermodynamic models have been used and the coefficients of the inter-molecular interaction have been determined. RMSD values for NRTL and UNIQUAC models in cyclopentanol-containing systems were 0.0107 and 0.0057, respectively, and for cyclohexanol 0.0108 and 0.0076 respectively, which showed the accuracy of these models in correlation liquid-liquid equilibrium data. The values of the selectivity factor for both solvents larger than the unit are obtained, which indicates the ability of the solvents to extract propionic acid.

# Introduction

Liquid extraction is an effective method of separating organic compounds [1, 2]. This method is widely used in industry because it costs less energy than distillation [3]. In fermentation process or synthesis methods, carboxylic acids are obtained in water solution, their separation is of scientific, economic, and industrial significance [4]. Carboxylic acids are the main contaminants in wastewater discharged by various industries and are recovered by liquid extraction [5, 6].

Propionic acid one of the most important carboxylic acids is widely used in chemical and biochemical industries. Propionic acid and its salts form a wide range of preservatives because they have antiviral, antibacterial, and fungal effects [7, 8]. Due to the characteristic of the fragrance, various esters of propionate are used in the seasoning and perfume. Propionic acid is used to produce herbicides, drugs, paints, textile products, plastics, cosmetics, and leather [9].

The most important factor affecting the extraction of propionic acid is the choice of solvent. Various solvents have been used for this goal [10].

Journal of Chemical and Petroleum Engineering, 2022, 56(1): 89-104.

```
Publisher: University of Tehran, College of Engineering DOI: 10.22059/JCHPE.2022.333504.1371
© Faezeh Shahbazi, Majid Mohadesi
```

<sup>\*</sup> Corresponding Author: M. Mohadesi (E-mail address: m.mohadesi@kut.ac.ir)



Liquid-liquid equilibrium (LLE) data is required to predict thermodynamic properties and study the phase behavior of multicomponent systems [11]. In recent years, many studies have been performed to measure propionic acid LLE data [12]. LLE data is obtained from direct measurements for an effective separation [13].

In the study of propionic acid extraction by Özmen et al., due to the two-phase region and high distribution coefficient, cyclohexyl acetate solvent has been introduced as the most suitable extractant. The results of the thermodynamic model of UNIFAC showed the correlation of the experimental data for the system containing cyclohexyl acetate [14]. In one research, the effect of temperature on the liquid-liquid equilibrium (water + propionic acid + diethyl phthalate) was insignificant [15]. Dibasic ester solvents have been considered environmentally friendly solvents for the extraction of propionic acid. The results indicate that the solubility of water of these solvents depends on the number of carbon atoms, and as the carbon chain length increases, their solubility in water decreases [16]. Research by Chen et al. has shown that separation factors in polar solvents such as cyclohexanone are much higher than in nonpolar alkanes [17].

In this study, two cyclic alcohols (cyclopentanol and cyclohexanol) are considered solvents for propionic acid extraction. In the previous study by Özmen et al. [14] cyclohexanol was used as the solvent. In the present work, in addition to cyclohexanol, cyclopentanol was used as a solvent at different temperatures. These solvents are suitable for extracting propionic acid due to their high boiling point and partial solubility in water.

Liquid-liquid equilibrium and thermodynamic modeling of water + propionic acid + cyclic alcohols (cyclopentanol and cyclohexanol) ternary system have been investigated. LLE data was determined at atmospheric pressure at 303.2, 313.2, and 323.2 K, respectively.

The simulation of LLE data was done by MATLAB software using NRTL and UNIQUAC thermodynamic models.

## **Materials and Methods**

#### Materials

Propionic acid (99%), cyclohexanol (99%), and cyclopentanol (99%) have been purchased from Merck and Sigma Aldrich Company, respectively. Deionized water was used in all of the experiments. The purity percentage of the materials was studied based on their refractive index at 293.2  $\pm 0.1$  K. The refractive index is measured by the ATAGO CO, LTO refractometer with an accuracy of  $\pm 0.001 n_D$ . In Table 1, the physical properties of the material and the measured refractive index, along with the values found in the reference, have been reported.

#### **Experiments**

The binodal curve experiments for the studied systems at 303.2, 313.2, and 323.2 K were performed by the cloud point method [14,15,17-19]. The temperature is kept constant by the water bath with temperature control at  $\pm 0.1$  K accuracy. The water-rich branch in the binodal curves was obtained by titration of the homogeneous mixture (water + propionic acid) with organic solvent and conversion to a heterogeneous mixture. The solvent-rich branch was obtained by continuing titration and disappearing the turbidity mixture. To increase accuracy, each test is repeated 3 times, and the mean of data is considered as the final result.

The study of Kirbaslar et al. [16] was used to determine the tie lines data. To determine the mass fraction of acid in water-rich and solvent-rich phases, volumetric titration with 0.1 N

NaOH was used in the presence of a phenolphthalein detector. The water mass fraction in the solvent-rich phase was determined by Karl-Fisher (Metrohm 870) method.

Chemicals	Source	Molecular Formula	CAS number	Initial Mole Fraction Purity	M (g/mol)	<i>d</i> (g/cm <sup>3</sup> )	Т <sub>b</sub> (С)		index (n <sub>D</sub> ) at (C)	Ref
								Literature	Experiment	-
Water	Merck	H <sub>2</sub> O	7732-18-5	-	18.01	0.998	100.0	1.333	1.330	[16]
Propionic Acid	Merck	$C_3H_6O_2$	79-09-4	0.99	74.08	0.993	141.0	1.386	1.388	[20]
Cyclopentanol	Aldrich	$C_5 H_{10} O$	96-41-3	0.99	86.13	0.949	139.0	1.453	1.456	[21,22]
Cyclohexanol	Aldrich	$C_{6}H_{12}O$	108-93-0	0.99	100.16	0.948	161.1	1.465	1.465	[14]

Table 1. Physical properties of chemicals at 101.3 kPa <sup>a</sup>

<sup>a</sup> The standard uncertainties, u, of T and  $n_D$  are u(T) = 0.1 °C,  $u(n_D) = 0.001$  and u(P) = 0.5 kPa.

<sup>b</sup> Analysis method

#### Thermodynamic modeling

Equilibrium data for the studied systems containing cyclic alcohols (cyclopentanol and cyclohexanol), water, and propionic acid were modeled with the NRTL [23] and UNIQUAC [24] thermodynamic models. In these relationships, the intermolecular parameters were a function of temperature [23-26]. Structural parameters  $r_i$ ,  $q_i$  and  $q'_i$  in UNIQUAC equation for the materials are reported in Table 2 [6, 27].

<b>Table 2</b> . Parameters $r_i$ , $q_i$	and $q'_i$	the materials used
---	------------	--------------------

Component	r <sub>i</sub>	$\boldsymbol{q}_i$	$\boldsymbol{q}_i'$
Water	0.9200	1.4000	1.0000
Propionic acid	2.8768	2.6120	2.6120
Cyclopentanol	4.1445	3.5880	1.1500
Cyclohexanol	4.8189	4.1280	1.7800

# **Results and Discussion**

### **Experimental data of LLE**

The binodal curve data for the studied systems containing cyclic alcohols (cyclopentanol and cyclohexanol), water, and propionic acid at 303.2, 313.2, and 323.2 K are calculated and shown in Table 3. These data show the mass fraction of the components. The triangular phase diagrams for the studied systems at 303.2, 313.2, and 323.2 K, are plotted in Figs. 1, 2, and 3, respectively. For both ternary systems, the bimodal curves show the type-1 phase behavior [28]; That is, the pairs of (water and propionic acid) and (solvent and propionic acid) are fully miscible, and the (solvent, water) pair is partially dissolved. It is also observed in these Figures that the two-phase region is smaller at 323.2 K. From the comparison of the two-phase region for solvents, it is concluded that in cyclic alcohols such as linear alcohols [16] with the increasing number of carbon, their solubility in water decreases and the two-phase region will be larger. For cyclohexanol, a larger two-phase region is obtained.



TV		er-rich p		Solve	Solvent-rich phase			
Т, К	$w_1^{aq}$	$w_2^{aq}$	$w_3^{aq}$	$w_1^0$	$w_{2}^{0}$	$w_{3}^{0}$		
	water (1)	+ propion		+ cyclopent	anol (3)			
303.2	0.9723	0.0000	0.0277	0.1360	0.0000	0.864		
	0.9154	0.0479	0.0367	0.1306	0.0068	0.862		
	0.8222	0.0909	0.0869	0.1244	0.0137	0.861		
	0.7635	0.1341	0.1025	0.1297	0.0228	0.847		
	0.6950	0.1729	0.1322	0.1288	0.0320	0.839		
	0.6113	0.2027	0.1860	0.1348	0.0447	0.820		
	0.5535	0.2360	0.2105	0.1376	0.0587	0.803		
	0.4715	0.2526	0.2759	0.1579	0.0846	0.757		
	0.4020	0.2667	0.3313	0.1574	0.1044	0.738		
	0.3639	0.2963	0.3398	0.1457	0.1186	0.735		
313.2	0.9813	0.0000	0.0187	0.1147	0.0000	0.885		
	0.9154	0.0479	0.0367	0.1177	0.0062	0.876		
	0.8518	0.0942	0.0540	0.1193	0.0132	0.867		
	0.7767	0.1364	0.0869	0.1144	0.0201	0.865		
	0.7187	0.1788	0.1025	0.1381	0.0344	0.827		
	0.6411	0.2126	0.1463	0.1308	0.0434	0.825		
	0.5706	0.2433	0.1860	0.1294	0.0552	0.815		
	0.4715	0.2526	0.2759	0.1322	0.0708	0.796		
	0.4236	0.2810	0.2954	0.1334	0.0885	0.778		
	0.3686	0.3001	0.3314	0.1255	0.1022	0.772		
	0.2835	0.2604	0.4562	0.1704	0.1565	0.673		
	0.2670	0.2657	0.4672	0.1680	0.1672	0.664		
323.2	0.9293	0.0000	0.0707	0.1300	0.0000	0.870		
525.2	0.8529	0.0000	0.1024	0.1266	0.0066	0.866		
	0.7815	0.0864	0.1321	0.1231	0.0000	0.863		
	0.7262	0.1275	0.1321	0.1226	0.0130	0.855		
	0.6727	0.1273	0.1599	0.1173	0.0213	0.853		
	0.6113	0.2027	0.1860	0.1254	0.0416	0.833		
	0.5077	0.2027	0.2759	0.1233	0.0526	0.824		
	0.4354	0.2333	0.3313	0.1445	0.0320	0.778		
	0.3735	0.2355	0.3788	0.1357	0.0900	0.774		
	0.3465	0.2477	0.3714	0.1249	0.1017	0.773		
				+ cyclohexa		0.775		
303.2	0.9814	0.0000	0.0186	0.1245	0.0000	0.875		
505.2	0.9154	0.0000	0.0366	0.1245	0.0000	0.873		
	0.8519	0.0479	0.0539	0.1299	0.0003	0.855		
	0.7905	0.0942	0.0707	0.1299	0.0144	0.835		
	0.7313	0.1388	0.0868	0.1265	0.0223	0.829		
	0.6309	0.2093	0.1598	0.1300	0.0339	0.829		
	0.5536	0.2093	0.1398	0.1300	0.0431	0.820		
	0.3330	0.2301			0.0854			
			0.2334 0.3224	0.1595 0.1658		0.755		
	0.4073	0.2702			0.1100	0.724		
212.2	0.3687	0.3002	0.3311	0.1528	0.1244	0.722		
313.2	0.9937	0.0000	0.0063	0.0977	0.0000	0.902		
	0.9384	0.0491	0.0125	0.1043	0.0055	0.890		
	0.8782	0.0971	0.0247	0.1221	0.0135	0.864		
	0.8296	0.1457	0.0247	0.1216	0.0214	0.857		
	0.7668	0.1907	0.0425	0.1332	0.0331	0.833		

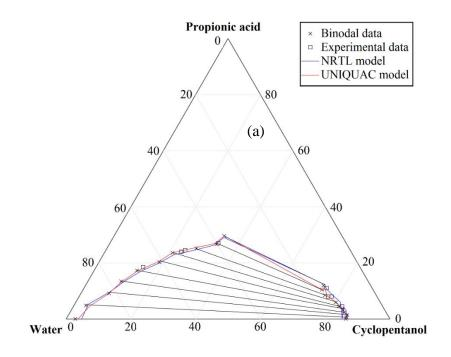
**Table 3.** LLE data of systems containing cyclic alcohols (cyclopentanol and cyclohexanol), water, and propionicacid at a temperature of 303.2, 313.2, and 323.2 K and pressure of 101.3 kPa <sup>a</sup>

	0.6779	0.2248	0.0973	0.1336	0.0443	0.8221
	0.6051	0.2580	0.1369	0.1245	0.0531	0.8224
	0.5529	0.2962	0.1508	0.1288	0.0690	0.8021
	0.4795	0.3181	0.2024	0.1358	0.0901	0.7741
	0.4164	0.3390	0.2445	0.1466	0.1193	0.7341
	0.3709	0.3339	0.2953	0.1514	0.1363	0.7123
	0.3324	0.3308	0.3368	0.1494	0.1486	0.7020
	0.2836	0.3119	0.4045	0.2081	0.2288	0.5631
	0.2430	0.2955	0.4616	0.2016	0.2452	0.5532
323.2	0.9723	0.0000	0.0277	0.1383	0.0000	0.8617
	0.8990	0.0471	0.0539	0.1434	0.0075	0.8491
	0.8223	0.0909	0.0868	0.1442	0.0159	0.8399
	0.7507	0.1318	0.1175	0.1396	0.0245	0.8359
	0.6838	0.1701	0.1461	0.1449	0.0360	0.8190
	0.6518	0.2162	0.1321	0.1387	0.0460	0.8153
	0.5707	0.2434	0.1859	0.1519	0.0648	0.7833
	0.4850	0.2598	0.2552	0.1566	0.0839	0.7596
	0.3922	0.2601	0.3477	0.1607	0.1066	0.7327
	0.3551	0.2891	0.3557	0.1488	0.1212	0.7300
30.1	1		1		1 1 0 1	` <u> </u>

<sup>a</sup> Standard uncertainties, u, of T and w are u(T) = 0.1 °C, u(w) = 0.01 and u(P) = 0.5 kPa.

The Hand and Bachman equations have been used to validate binodal data [25]. Eqs. 1 and 2 represent the Hand [29, 30] and Bachman equations [31], respectively.

Hand: 
$$\ln\left(\frac{w_2^0}{w_3^0}\right) = a_H \ln\left(\frac{w_2^{aq}}{w_1^{aq}}\right) + b_H$$
 (1)  
Bachman:  $w_2^0 = a_B \left(\frac{w_2^{aq}}{w_1^{aq}}\right) + b_B$  (2)





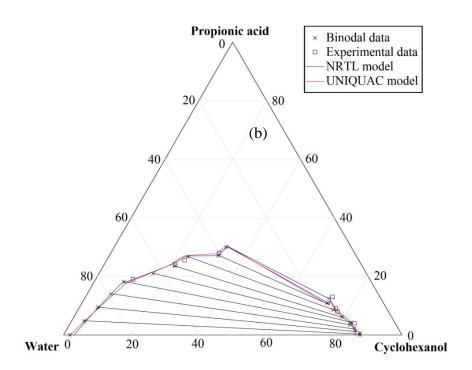
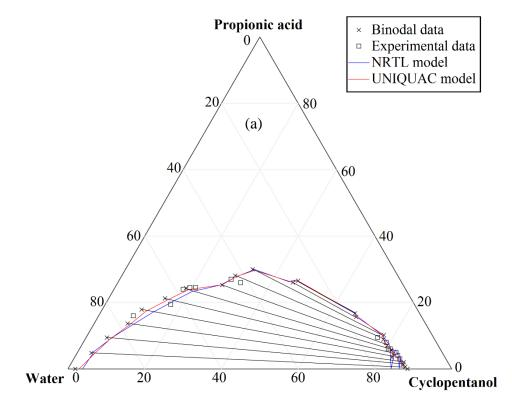
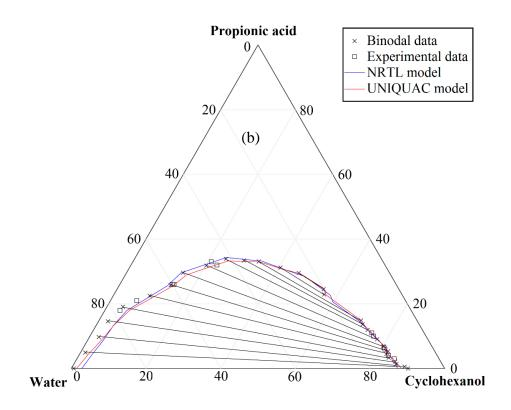
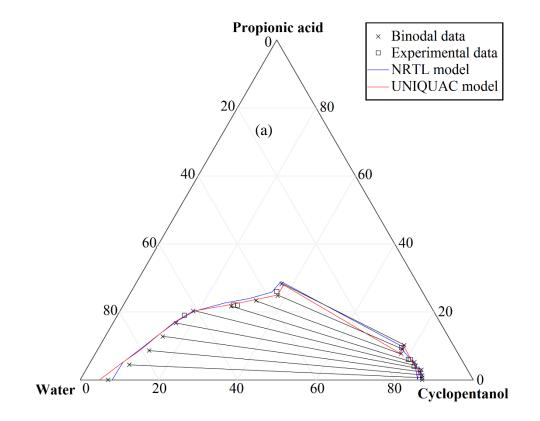


Fig. 1. Binodal curve data, tie lines and thermodynamic models (NRTL and UNIQUAC) for studied systems: a) water, propionic acid, cyclopentanol and b) water, propionic acid, cyclohexanol at 303.2 K

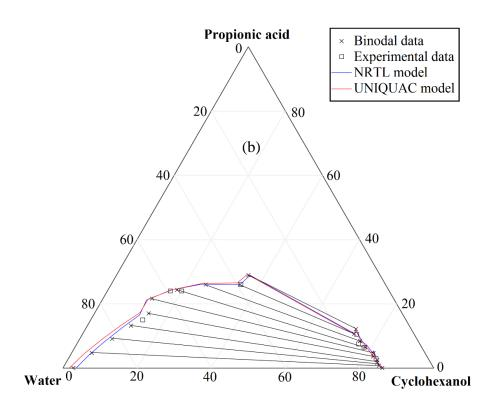




**Fig. 2**. Binodal curve data, tie lines and thermodynamic models (NRTL and UNIQUAC) for studied systems: a) water, propionic acid, cyclopentanol and b) water, propionic acid, cyclohexanol at 313.2 K







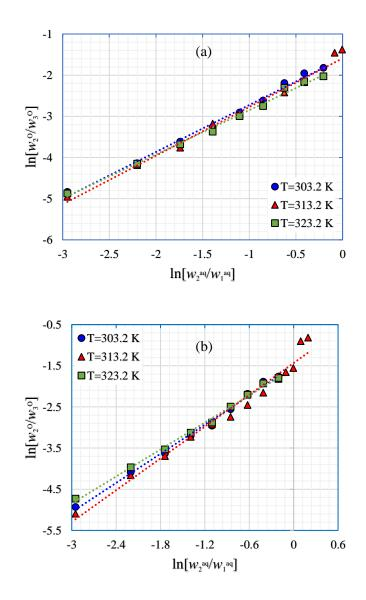
**Fig. 3**. Binodal curve data, tie lines and thermodynamic models (NRTL and UNIQUAC) for studied systems: a) Water, Propionic acid, cyclopentanol and b) Water, Propionic acid, cyclohexanol at 323.2K

where  $w_2^0$  is the mass fraction of the acid and  $w_3^0$  is the solvent mass fraction in the solventrich phase,  $w_2^{aq}$  is the mass fraction of the acid and  $w_1^{aq}$  is the mass fraction of water in the water-rich phase. The constants of the Hand equation are  $a_H$  and  $b_H$ ,  $a_B$  and  $b_B$  are the constants of the Bachman equation. This stability was obtained through the experimental data regression [32], and with the correlation coefficient ( $R^2$ ) have been presented for the studied systems in Table 4. The correlation coefficient values in both the equation of Hand and Bachman are close to the unit, which shows the reliability of the experimental data [33]. Also, in Figs. 4 and 5, the Hand and Bachman equations (Eqs. 1 and 2) for ternary systems containing cyclopentanol and cyclohexanol solvents are shown. In these figures, good correlation between these equations and experimental data can be observed. It also shows that measuring LLE data for both systems has high accuracy [29-32].

<i>Т</i> , К	Hand				Bachman	l
	$a_H$	b <sub>H</sub>	<b>R</b> <sup>2</sup>	$a_B$	b <sub>B</sub>	<b>R</b> <sup>2</sup>
	water (1	) + propior	nic acid (2)	+ cyclopenta	nol (3)	
303.2	1.1396	-1.5862	0.9936	0.3605	0.0110	0.9669
313.2	1.1818	-1.5919	0.9844	0.2573	0.0186	0.9529
323.2	1.0742	-1.7765	0.9937	0.3385	0.0102	0.9650
	water (1	) + propior	nic acid (2)	+ cyclohexa	nol (3)	
303.2	1.1805	-1.5135	0.9946	0.3655	0.0115	0.9649
313.2	1.2879	-1.4324	0.9740	0.2467	0.0251	0.9516
323.2	1.0937	-1.5650	0.9962	0.3490	0.0128	0.9546

Table 4. Coefficients of Hand and Bachman equations and correlation coefficient  $(R^2)$  for the studied systems <sup>a</sup>

<sup>a</sup> Standard uncertainties, u, of T, a, b and  $R^2$  are u(T) = 0.1 °C,  $u(a) = u(b) = u(R^2) = 0.0001$ .



**Fig. 4**. Hand plot of the ternary system of a) water + Propionic acid+ cyclopentanol, b) water + propionic acid+ cyclohexanol at the studied temperature

### Tie line data

In Table 5, the data of the tie lines are presented for ternary systems of water + propionic acid + cyclic alcohols (cyclopentanol and cyclohexanol) at 303.2, 313.2, and 323.2 K. These data are plotted in triangular diagrams in Figs. 1 to 3.

Distribution coefficient and selectivity factor are essential parameters for liquid-liquid extraction and are shown respectively with D and S and are defined according to Eqs. 3 and 4 [34, 35].

$$D_{i} = \frac{w_{i}^{O}}{w_{i}^{aq}}$$

$$S = \frac{D_{2}}{D_{1}}$$
(3)
(4)



where  $w_i^0$  and  $w_i^{aq}$  are the mass fraction of component *i* in rich-solvent and rich-water phases.  $D_2$  and  $D_1$ show the distribution coefficients for propionic acid and water. The distribution coefficient and selectivity factor for both cyclopentanol and cyclohexanol solvents are calculated at 303.2, 313.2, and 323.2 K, and are presented in Table 5. The selectivity factor shows the solvent ability to extract propionic acid from an aqueous solution. For effective separation, the selectivity factor should be greater than one so that the solvent for acid extraction is used [34, 35].

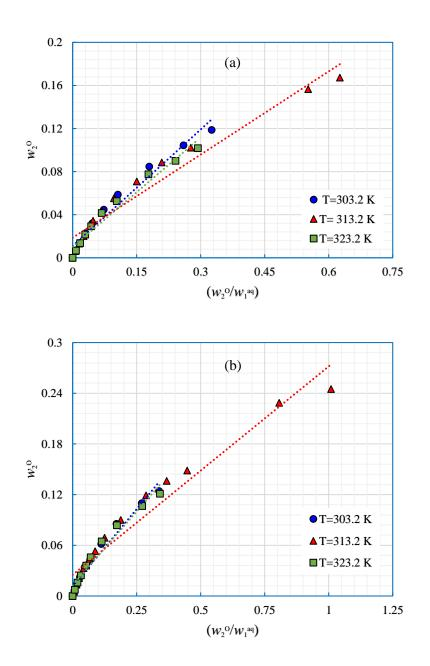


Fig. 5. Bachman plot of the ternary system of a) water + propionic acid+ cyclopentanol, b) water + propionic acid + cyclohexanol at the studied temperature

 Table 5. Experimental tie-line data, distribution coefficient of propionic acid, and selectivity factor for the ternary systems of water + propionic acid + cyclic alcohols (cyclopentanol and cyclohexanol) at the temperature of 303.2, 313.2, and 323.2 K and pressure of 101.3 kPa <sup>a</sup>

T	Overall	composi	tion	Water-rich phase			Solvent	-rich pha	se	_	
(K)	<i>w</i> <sub>1</sub>	<i>w</i> <sub>2</sub>	<i>w</i> <sub>3</sub>	$w_1^{aq}$	$w_2^{aq}$	$w_3^{aq}$	$w_1^0$	w <sub>2</sub> <sup>0</sup>	$w_{3}^{0}$	$D_2$	S
water (	(1) + prop	ionic acid	l(2) + cyc	lopentanc	ol (3)						
303.2	0.4700	0.2000	0.3300	0.5250	0.2400	0.2350	0.1400	0.0800	0.7800	0.333	1.250
	0.2300	0.1000	0.6700	0.5100	0.2450	0.2450	0.1500	0.0800	0.7700	0.327	1.110
	0.3000	0.2000	0.5000	0.3950	0.2700	0.3350	0.1400	0.1100	0.7500	0.407	1.149
	0.4000	0.1000	0.5000	0.6700	0.1850	0.1450	0.1250	0.0450	0.8300	0.243	1.304
313.2	0.3500	0.1500	0.5000	0.5450	0.2450	0.2100	0.1300	0.0600	0.8100	0.245	1.027
	0.2000	0.1300	0.6700	0.4400	0.2700	0.2900	0.1300	0.0800	0.7900	0.296	1.003
	0.5400	0.1300	0.3300	0.7500	0.1600	0.0900	0.1200	0.0300	0.8500	0.188	1.172
	0.2600	0.0700	0.6700	0.6350	0.1950	0.1700	0.1200	0.0400	0.8400	0.205	1.085
	0.4000	0.2700	0.3300	0.4200	0.2600	0.3200	0.1450	0.0950	0.7600	0.365	1.058
	0.3500	0.1500	0.5000	0.5800	0.2400	0.1800	0.1200	0.0500	0.8300	0.208	1.007
	0.3500	0.1500	0.5000	0.5600	0.2450	0.1950	0.1350	0.0600	0.8050	0.245	1.016
323.2	0.2300	0.1000	0.6700	0.5000	0.2200	0.2800	0.1350	0.0600	0.8050	0.273	1.010
	0.4000	0.1000	0.5000	0.6400	0.1900	0.1700	0.1300	0.0400	0.8300	0.211	1.036
	0.3000	0.2000	0.5000	0.3700	0.2600	0.3700	0.1350	0.0950	0.7700	0.365	1.001
	0.4700	0.2000	0.3300	0.4900	0.2200	0.2900	0.1300	0.0600	0.8100	0.273	1.028
water (	(1) + prop	ionic acid	l(2) + cyc	lohexano	1 (3)						
303.2	0.4700	0.2000	0.3300	0.5500	0.2400	0.2100	0.1500	0.0800	0.7700	0.333	1.222
	0.2300	0.1000	0.6700	0.5150	0.2550	0.2300	0.1500	0.0900	0.7600	0.353	1.212
	0.3000	0.2000	0.5000	0.4000	0.2800	0.3200	0.1400	0.1300	0.7300	0.464	1.327
	0.4000	0.1000	0.5000	0.7000	0.1900	0.1100	0.1200	0.0400	0.8400	0.211	1.228
313.2	0.3500	0.1500	0.5000	0.5950	0.2600	0.1450	0.1300	0.0600	0.8100	0.231	1.056
	0.2000	0.1300	0.6700	0.4500	0.3200	0.2300	0.1400	0.1000	0.7600	0.313	1.004
	0.5400	0.1300	0.3300	0.7800	0.1800	0.0400	0.1200	0.0300	0.8500	0.167	1.083
	0.2600	0.0700	0.6700	0.7200	0.2100	0.0700	0.1300	0.0400	0.8300	0.190	1.055
	0.4000	0.2700	0.3300	0.4600	0.3300	0.2100	0.1400	0.1100	0.7500	0.333	1.095
	0.3500	0.1500	0.5000	0.6000	0.2600	0.1400	0.1300	0.0650	0.8050	0.250	1.154
	0.3500	0.1500	0.5000	0.6000	0.2600	0.1400	0.1300	0.0600	0.8100	0.231	1.065
323.2	0.2300	0.1000	0.6700	0.5600	0.2400	0.2000	0.1650	0.0750	0.7600	0.313	1.061
	0.4000	0.1000	0.5000	0.7100	0.1500	0.1400	0.1400	0.0300	0.8300	0.200	1.014
	0.3000	0.2000	0.5000	0.3900	0.2600	0.3500	0.1550	0.1050	0.7400	0.404	1.016
	0.4700	0.2000	0.3300	0.5900	0.2400	0.1700	0.1550	0.0650	0.7800	0.271	1.031
<sup>a</sup> Stand	lard uncer	tainties, <i>i</i>	$\iota, \mathrm{of} T, \overline{w}, $	$D$ , and $\overline{S}$	are $u(T)$	= 0.1 °C,	u(w) = 0	$.0\overline{1, u(D)}$	) = 0.001	, u(S) =	=

0.001 and u(P) = 0.5 kPa.

In this study, the selectivity factor values for both solvents are more significant than one, and it can be shown that both cyclopentanol and cyclohexanol solvents can be used to separate propionic acid from aqueous solution. The results also show that in both systems, with increasing temperature, the selectivity factor decreased, which is due to increased propionic acid solubility in water with increasing temperature [6].

#### **Thermodynamic Modeling of LLE Data**

Experimental data of binodal curves for the studied systems have been correlated with thermodynamic equations (NRTL and UNIQUAC) and binary interacting parameters are determined. For this purpose, an objective function is defined according to Eq. 5 and, by minimizing it, the binary interaction parameters are computed. This function shows the mean square of the difference between the measured and calculated mass fraction values for all



components in water-rich, and solvent-rich phases for the root mean square deviation (RMSD) [30] using Eq. 6.

$$OF = 100 \times \frac{1}{6n} \sum_{k} \left( \sum_{j} \left( \sum_{i} \left( w_{i}^{exp} - w_{i}^{cal} \right)^{2} \right) \right)$$
(5)

$$RMSD = \sqrt{\frac{\sum_{k} \left( \sum_{j} \left( \sum_{i} \left( w_{i}^{exp} - w_{i}^{cal} \right)^{2} \right) \right)}{6n}}$$
(6)

In these equations,  $w_i^{exp}$  is the experimental or measured mass fraction,  $w_i^{cal}$  is the calculated mass fraction, k is the number of data (k = 1.2.3...n), i and j show the number of components and the rich water or solvent phases, respectively.

The binary interaction parameters are obtained by optimizing the data by the objective function according to Table 6 for the studied systems. After calculating the molecular interactions, LLE data are correlated by NRTL and UNIQUAC thermodynamic models. The activity coefficient ( $\gamma_i$ ) is used to predict the mass fraction of components in both aqueous and organic phases. The mass fraction of component *i* is calculated [36] by using Eq. 7.

$$\gamma_i^{aq} x_i^{aq} = \gamma_i^O x_i^O \tag{7}$$

where  $\gamma_i^{aq}$  and  $\gamma_i^0$  are the activity coefficients of component *i* in the rich-water and richsolvent phases.  $x_i^{aq}$  and  $x_i^0$  are also mole fractions of component *i*, in the rich-water and richsolvent phases, respectively.

Model	Com	ponent	<b>Binary interaction parameter</b>					
	i	j	A <sub>ij</sub>	B <sub>ij</sub> , K	A <sub>ji</sub>	B <sub>ji</sub> , K		
NRTL	water	propionic acid	18.8077	-122.8437	190.0296	-340.3225		
		cyclopentanol	-3.6440	241.4096	11.2430	734.8774		
	propionic acid	cyclopentanol	-3.3318	144.4347	2.9111	-382.4924		
	water	propionic acid	-2.7730	848.4598	1.4137	-301.2937		
		cyclohexanol	0.0397	259.7456	2.7718	-371.7907		
	propionic acid	cyclohexanol	1.7208	-380.2637	-2.5019	911.8005		
UNIQUAC	water	propionic acid	2.0496	-914.4564	-2.8165	683.5497		
		cyclopentanol	-0.7261	185.3686	-1.6357	-193.8862		
	propionic acid	cyclopentanol	14.3086	3.7980	-2.4411	-126.2708		
	water	propionic acid	0.6879	-234.8668	-2.0890	838.9592		
		cyclohexanol	-0.5083	432.9955	2.8514	-488.441		
	propionic acid	cyclohexanol	-2.0074	829.4668	1.7180	-514.4932		

 Table 6. Intermolecular interaction parameters between water + propionic acid + cyclic alcohols (cyclopentanol and cyclohexanol)<sup>a</sup>

<sup>a</sup> Standard uncertainties, u, of A and B are u(A) = 0.0001 and u(B) = 0.0001 K

In Figs. 1 to 3, the results of calculating the mass fraction of components for ternary systems (water + propionic acid + cyclopentanol) and (water + propionic acid + cyclohexanol) are plotted by the NRTL and UNIQUAC equations at 303.2, 313.2, and 323.2 K. The results show the agreement of the experimental data with the NRTL and UNIQUAC thermodynamic models.

RMSD values for ternary systems of water + propionic acid + cyclic alcohols (cyclopentanol and cyclohexanol) are calculated separately and are presented in Table 7. Total RMSD values

for cyclopentanol for NRTL and UNIQUAC models were 0.0107 and 0.0057, respectively, and were 0.0108 and 0.0076 for cyclohexanol. RMSD values in both systems containing cyclopentanol and cyclohexanol have been less for the UNIQUAC model than NRTL. The UNIQUAC model has higher accuracy in correlation LLE data in the studied system.

 Table 7. Accuracy of NRTL and UNIQUAC models for correlating the composition of water + propionic acid + cyclic alcohols (cyclopentanol and cyclohexanol) ternary systems <sup>a</sup>

Students	T (V)		RSMD		
System	<b>T</b> ( <b>K</b> )	NRTL	UNIQUAC		
water + propionic acid + cyclopentanol	303.2	0.0092	0.0037		
	313.2	0.0128	0.0046		
	323.2	0.0092	0.0079		
total	-	0.0107	0.0057		
water + propionic acid + cyclohexanol	303.2	0.0091	0.0047		
	313.2	0.0125	0.0075		
	323.2	0.0095	0.0099		
total	-	0.0108	0.0076		

<sup>a</sup> Standard uncertainties, u, of T and RSMD are u(T) = 0.1 °C, u(RSMD) = 0.0001

In a study by Özmen et al. [14], the solvent of cyclohexanol was used to extract propionic acid at 298.15 K. In the present study, two cyclic alcohols of cyclopentanol and cyclohexanol were investigated at 303.2, 313.2 and 323.2 K.

In the present study, the liquid-liquid phase equilibrium of ternary systems water + propionic acid + cyclopentanol or cyclohexanol at temperatures of 303.2, 313.2, and 323.2 K is investigated. In the studies by Özmen et al. [14], and Bekri et al. [22], solvents of cyclohexanol and cyclopentanol were used at a temperature of 298.2 K, respectively. In the present study and Özmen et al. [14], and Bekri et al. [22] research, the type-1 phase behavior in the LLE of the studied systems has been observed [14, 22].

For the solvent of cyclopentanol in this study and the research by Bekri et al. [22], the LLE data were simulated using the NRT thermodynamic model. In the present work, the UNIQUAC model is also investigated, and the results show higher accuracy of this model than the NRTL model for cyclopentanol solvent.

Özmen et al. [14] correlated the LLE data for cyclohexanol with the UNIFAC equation and reported an RMSD value of 2.65, but in the present work, the NRTL and UNIQUAC equations are applied and the RMSD values are 0.0108 and 0.0076, respectively, which show higher accuracy for the studied system.

The Hand equation is used to check the validity of binodal data. In the present study, the correlation coefficient for cyclopentanol was 0.9936 at 303.2 K and in the Bekri et al. [33] study was 0.9828 at 298.2 K. The correlation coefficient for cyclohexanol was 0.9946 at 303.2 K and in the Özmen et al. [14] study was 0.9932 at 298.2 K. The values of the correlation coefficient are close to the unit, which shows the reliability of the experimental data.

Comparing the binodal data of the system containing cyclohexanol solvent in the present study and the research conducted by Özmen et al. [14] shows that the data are almost close to each other but there is also a slight difference that may be due to differences in working temperatures.

Comparing triangular diagrams of LLE of Water + Propionic acid + Cyclic Alcohols in the present study and studies conducted by Özmen et al. [14] and Bekri et al. [22] shows the difference in the slope of the tie lines. The present study was performed at temperatures of 303.2, 313.2, and 323.2 K, and similar works were performed at 298.2 K.



The difference in slope of the tie lines may be related to the working temperature, because in the research conducted by Ghanadzadeh et al. [28], at a temperature of 303.2 K, the slope of the lines is similar to the present work.

# Conclusion

The extraction of propionic acid from an aqueous solution due to its many applications in the industry has economic and environmental significance. Binodal curves and tie lines data for ternary systems (water + propionic acid + cyclopentanol) and (water + propionic acid + cyclohexanol) at 303.2, 313.2, and 323.2 K have been calculated. In both ternary systems, the type-1 phase behavior is observed. The reliability and coordination of liquid-liquid equilibrium data have been confirmed by the equations of Hand and Bachman in both systems. The selectivity factor values for both solvents are greater than one which indicates the ability of solvents to extract propionic acid from an aqueous solution. The distribution coefficients for two solvents (cyclopentanol and cyclohexanol) are lower than the unit which means for this extraction a huge amount of solvent will be needed. Regarding this fact, the extracted propionic acid in the solvent phase will be another environmental issue. Liquid-liquid equilibrium data are correlated using the NRTL and UNIQUAC thermodynamic models. The results show the high accuracy of these models and their compatibility with experimental data.

# References

- [1] Ghalami-Choobar B, Ghanadzadeh A, Kousarimehr S. Salt effect on the liquid-liquid equilibrium of (water+ propionic acid+ cyclohexanol) system at T=(298.2, 303.2, and 308.2) K. Chinese Journal of Chemical Engineering. 2011; 19(4): 565-9.
- [2] Theodore L, Ricci F. Mass transfer operations for the practicing engineer. John Wiley & Sons; 2011.
- [3] Luo L, Liu D, Li L, Chen Y. Phase equilibria of (water+ propionic acid or butyric acid+ 2methoxy-2-methylpropane) ternary systems at 298.2 K and 323.2 K. Fluid Phase Equilibria. 2015; 403: 30-5.
- [4] Özmen D. (Liquid+ liquid) equilibria of (water+ propionic acid+ methyl isoamyl ketone or diisobutyl ketone or ethyl isoamyl keton) at T= 298.2 K. Fluid phase equilibria. 2006; 250(1-2): 70-5.
- [5] Özmen D. (Liquid+ liquid) equilibria of (water+ propionic acid+ dipropyl ether or diisopropyl ether) at T= 298.2 K. The Journal of Chemical Thermodynamics. 2007; 39(1): 123-7.
- [6] Bilgin M, Arısoy Ç. Liquid phase equilibria of (water+ propionic acid+ oleyl alcohol) ternary system at several temperatures. Fluid phase equilibria. 2006; 250(1-2): 59-63.
- [7] Ghanadzadeh H, Ghanadzadeh A, Bahrpaima K, Saadat SS. (Liquid+ liquid) equilibria of (water+ propionic acid+ 2-ethyl-1-hexanol): Experimental data and correlation. The Journal of Chemical Thermodynamics. 2008; 40(5): 879-84.
- [8] Gilani AG, Gilani HG, Saadat SL, Nasiri-Touli E, Peer M. Liquid-liquid equilibrium data in aqueous solutions of propionic and butyric acids with 1-heptanol at T=(298.15, 308.15, and 318.15) K. Korean Journal of Chemical Engineering. 2016; 33(4): 1408-15.
- [9] Mohsen-Nia M, Jazi B, Amiri H. Binodal curve measurements for (water+ propionic acid+ dichloromethane) ternary system by cloud point method. The Journal of Chemical Thermodynamics. 2009; 41(7): 859-63.
- [10] Chen Y, Wang Y, Zhou S, Chen H, Liu D, Li L. Liquid phase equilibrium of the ternary systems, water+ propionic or butyric acid+ mesityl oxide, at (298.2 and 323.2) K. The Journal of Chemical Thermodynamics. 2017; 111: 72-9.
- [11] Çehreli S, Gündogdu T. Phase equilibria of (water–carboxylic acid–diethyl maleate) ternary liquid systems at 298.15 K. Fluid Phase Equilibria. 2011; 303(2): 168-73.

- [12] Harrison PT. Propionic acid and the phenomenon of rodent forestomach tumorigenesis: a review. Food and chemical toxicology. 1992; 30(4): 333-40.
- [13] Henschel R, Agathos M, Breit R. Acute irritant contact dermatitis from propionic acid used in animal feed preservation. Contact dermatitis. 1999; 40(6): 328.
- [14] Özmen D, Dramur U, Tatli B. Liquid-liquid equilibria of propionic acid-water-solvent (nhexane, cyclohexane, cyclohexanol and cyclohexyl acetate) ternaries at 298.15 K. Brazilian Journal of Chemical Engineering. 2004; 21(4): 647-57.
- [15] Çehreli S, Özmen D, Tatlı B. (Liquid+ liquid) equilibria of (water+ propionic acid+ diethyl phthalate) at several temperatures. The Journal of Chemical Thermodynamics. 2005; 37(10): 1144-50.
- [16] Kırbaşlar Şİ, Şahin S, Bilgin M. (Liquid+ liquid) equilibria of (water+ propionic acid+ diethyl succinate or diethyl glutarate or diethyl adipate) ternary systems. The Journal of Chemical Thermodynamics. 2007; 39(11): 1463-9.
- [17] Çehreli S, Tatlí B, Bag man P. (Liquid+ liquid) equilibria of (water+ propionic acid+ cyclohexanone) at several temperatures. The Journal of Chemical Thermodynamics. 2005; 37(12): 1288-93.
- [18] Hashemi S, Ghotbi C, Taghikhani VA, Behzadi B. Application of quasi-chemical models to liquid–liquid equilibrium calculations for ternary systems containing water, propionic acid and organic solvents. Fluid phase equilibria. 2004; 226: 251-9.
- [19] Othmer DF, White RE, Trueger E. Liquid-liquid extraction data. Industrial & Engineering Chemistry. 1941; 33(10): 1240-8.
- [20] Özmen D, Çehreli S, Dramur U. (Liquid+ liquid) equilibria of (water+ propionic acid+ dimethyl phthalate) at several temperatures. The Journal of Chemical Thermodynamics. 2005; 37(8): 837-42.
- [21] Bekri S, Özmen D, Özmen A. Correlation of experimental liquid–liquid equilibrium data for ternary systems using NRTL and GMDH-type neural network. Journal of Chemical & Engineering Data. 2017; 62(6): 1797-805.
- [22] Renon H, Prausnitz JM. Local compositions in thermodynamic excess functions for liquid mixtures. AIChE journal. 1968; 14(1): 135-44.
- [23] Abrams DS, Prausnitz JM. Statistical thermodynamics of liquid mixtures: a new expression for the excess Gibbs energy of partly or completely miscible systems. AIChE Journal. 1975; 21(1): 116-28.
- [24] Chen N, Xu D, Gao J, Zhang L, Zhang K, Guan D. Measurement and correlation of phase equilibria for isobutyl acetate+{ethanol or methanol}+ water at 303.15 and 323.15 k. Journal of Chemical & Engineering Data. 2017; 62(5): 1587-93.
- [25] Toikka M, Trofimova D, Samarov A. Liquid-liquid equilibrium and critical states for the quaternary system propionic acid–n-butanol–n-butyl propionate–water at 303.15 K. Fluid Phase Equilibria. 2018; 460: 17-22.
- [26] Fredenslund A, Jones RL, Prausnitz JM. Group-contribution estimation of activity coefficients in nonideal liquid mixtures. AIChE Journal. 1975; 21(6): 1086-99.
- [27] Ghanadzadeh H, Gilani AG, Bahrpaima K, Sariri R. (Liquid+ liquid) equilibria for ternary mixtures of (water+ propionic acid+ organic solvent) at T= 303.2 K. The Journal of Chemical Thermodynamics. 2010; 42(2): 267-73.
- [28] Gündogdu T, Çehreli S. Ternary liquid–liquid phase equilibria of (water–carboxylic acid–1undecanol) systems at 298.15 K. Fluid phase equilibria. 2012; 331: 26-32.
- [29] Zhu Z, Bai W, Xu Y, Gong H, Wang Y, Xu D, Gao J. Liquid-liquid extraction of methanol from its mixtures with hexane using three imidazolium-based ionic liquids. The Journal of Chemical Thermodynamics. 2019; 138: 189-95.
- [30] Samarov A, Toikka M, Trofimova M, Toikka A. Liquid-liquid equilibrium for the quaternary system propionic acid+ n-propanol+ n-propyl propionate+ water at 293.15, 313.15 and 333.15 K. Fluid Phase Equilibria. 2016; 425: 183-7.
- [31] Yang C, Qian Y, Guo J, Chen J. Liquid–liquid equilibria for the ternary system methyl isobutyl ketone+ 1, 2-benzenediol+ water. Journal of Chemical & Engineering Data. 2014; 59(11): 3663-7.



- [32] Ghanadzadeh H, Ghanadzadeh A, Moein M, Shekarsaraee S, Jamshidi Y. Binodal curves and tie line data of the water–propionic acid–iso-butyl acetate at T=(298.2, 308.2, 318.2, and 328.2) K. Thermochimica acta. 2012; 540: 116-22.
- [33] Behroozi M, Armozd P, Badieh MM. Determination of liquid–liquid equilibria data for (water+ propanoic acid+ 3-methylbutan-1-ol) ternary mixture at 293.15 K to 313.15 K. Journal of Molecular Liquids. 2017; 243: 513-8.
- [34] Çehreli S. Liquid–liquid equilibria of ternary systems (water+ carboxylic acid+ cumene) at 298.15 K. Fluid phase equilibria. 2006; 248(1): 24-8.
- [35] Bilgin M, Birman İ. Separation of propionic acid by diethyl carbonate or diethyl malonate or diethyl fumarate and the synergistic effect of phosphorus compounds and amines. Fluid phase equilibria. 2010; 292(1-2): 13-9.
- [36] Kırbaşlar Şİ, Şahin S, Bilgin M. (Liquid+ liquid) equilibria of (water+ propionic acid+ alcohol) ternary systems. The Journal of Chemical Thermodynamics. 2006; 38(12): 1503-9.

**How to cite**: Shahbazi F, Mohadesi M. Experimental Investigation and Thermodynamic Modeling in Liquid-Liquid Equilibrium of Water + Propionic acid + Cyclic Alcohols at T= 303.2, 313.2 and 323.2 K. Journal of Chemical and Petroleum Engineering. 2022; 56(1): 89-104.