The effect of carboxymethyl cellulose and pistachio (*Pistacia atlantica* L.) essential oil coating on fruit quality of cold-stored grape cv. Rasheh

Naser Ghaderi^{1*}, Bakhtiar Shokri² and Taimoor Javadi¹

1, 2. Associate Professor and Former M. Sc. Student, Department of Horticultural Sciences, Faculty of Agricultural, University of Kurdistan, Sanandej, Iran. P. O. Box: 416, Postal code: 66177-15175 (Received: Jun. 6, 2016 - Accepted: Jan. 19, 2017)

ABSTRACT

Application of natural compounds such as essential oils and plant materials as bio-products is known as an appropriately safe strategy for controlling decay and maintaining fruit quality. *Pistachia atlantica* essential oil (PAO) (ranging between 0, 200, 400, 600, 800, 1000 and 1200 μ l l⁻¹) was tested for antifungal activity against *Botrytis cinerea in vitro* conditions. Carboxymethyl cellulose (CMC) (0, 1 and 2%) and PAO (0, 600 and 1200 μ l l⁻¹) were applied to the "Rasheh" grope for improving grape cold storage to preserve fresh fruit quality during cold stored postharvest. The growth of *B. cinerea* mycelia was greatly inhibited up to 84% at 1200 μ l l⁻¹ PAO under *in vitro* conditions. CMC and PAO treatments led to delaying grape weight loss and fruit decay. Titratable acidity, anthocyanin, antioxidant capacity, phenol and tannin of uncoated fruits decreased and total soluble solid contents increased during the grape storage. Fruit coating with CMC and PAO maintained higher anthocyanin, antioxidant capacity, phenol, tannin and titratable acidity. Less increase of total soluble solids was observed in coated fruits when compared to control fruits. The results indicated the beneficial effect of CMC (2%) and PAO (1200 μ l l⁻¹) coating on maintaining of grape fruit quality 28 d after storage.

Keywords: Anthocyanin, antioxidant activity, decay percentage, pistachio essential oil, weight losses.

اثر کربوکسی متیل سلولوز و اسانس بنه به عنوان پوشش خوراکی بر کیفیت میوه انگور رقم رشه نگهداری شده در انبار سرد

ناصر قادری^۱*، بختیار شکری^۲ و تیمور جوادی ! ۱ و ۲. دانشیار و دانشجوی سابق کارشناسی ارشد، گروه علوم باغبانی، دانشکده کشاورزی، دانشگاه کردستان، ایران (تاریخ دریافت: ۱۳۹۵/۳/۱۷ – تاریخ پذیرش: ۱۳۹۵/۱۰/۳۰)

چکیدہ

کاربرد ترکیبات طبیعی مانند اسانس ها و مواد گیاهی به عنوان ترکیبات زیستی به صورت یک راهکار مناسب و ایمن برای کنترل پوسیدگی و حفظ کیفیت میوه شناخته شده است. اسانس Pistachia atlantica (PAO) (۰، ۲۰۰، ۲۰۰، ۲۰۰، ۲۰۰، ۲۰۰، ۲۰۰، ۲۰۰، میکرولیتر در لیتر) برای بررسی خاصیت ضد قارچ Botrytis cinerea در شرایط درون شیشهای مورد آزمایش قرار گرفت. کربوکسی متیل سلولز (CMC) (۰، ۱ و ۲ درصد) و PAO (۰، ۲۰۰، ۲۰۰۰ میکرولیتر در لیتر) بر روی انگور رقم رشه به منظور حفظ کیفیت میوه در طول دوره نگهداری در انبار سرد، به کار برده شدند. رشد میسلیوم های Botrytis cinerea به میزان زیادی تا ۸۰٪ در ۱۲۰۰ میکرولیتر در لیتر PAO در شرایط درون شیشهای محدود گردید. کاربرد PAO و PAO منجر به تاخیر در کاهش وزن و پوسیدگی میوه گردید. اسیدیته قابل تیتراسیون، میزان آنتوسیانین، ظرفیت ضد اکسایشی، فنل و تانن میوههای پوشش داده نشده در طول دوره انبارداری کاهش یافتند و مواد جامد محلول کل افزایش یافت. پوشش دادن میوهها با CMC و PAO مقدار بالاتری آنتوسیانین، ظرفیت ضد اکسایشی، فنل، تانن و اسیدیته قابل تیتراسیون را در طول دوره انبارداری حفظ نمود. افزایش کمی در مواد جامد محلول ظرفیت ضد اکسایشی، فنل، تانن و اسیدیته قابل تیتراسیون را در طول دوره انبارداری حفظ نمود. افزایش کمی در مواد جامد محلول در میوههای پوشش داده شده در مقایسه با میوههای پوشش داده نشده مشاهده گردید. نتایج اثر مفید (۲.٪) CMC و ۱۲۰۰ میر در از میز و از ۱۲۰۰ مرولین در میوههای پوشش داده شده در مقایسه با میوههای پوشش داده نشده مشاهده گردید. نتایج اثر مفید (۲.٪) CMC و در ۱۲۰۰ میکرولینر در لیتر) PAO بر حفظ کیفیت میوه انگور رقم رشه بعد از ۲۸ روز نگهداری در انبار سرد را نشان داد.

واژدهای کلیدی: آنتوسیانین، اسانس بنه، درصد پوسیدگی، فعالیت ضد اکسایشی، کاهش وزن.

* Corresponding author E-mail: ghaderi.n@gmail.com, n.ghaderi@uok.ac.ir

Introduction

For decades. fruit postharvest management aim of maintaining of fruit quality at the highest level has been a challenge. Fruit quality is normally at a higher level in fully ripe fruits, while fruit shelf and storage life after the harvest is usually expanded when fruits are less mature or unripe at the harvest time (Toivonen, 2007). However, fruits which are commercially harvested at the commercial ripening stage (not oversenescent) ripe or show manv disorderliness like fungal decays and physiological deterioration leading to a decrease in shelf life. Grape is considered as an important source of nutritional antioxidant compounds like phenolic compounds such as anthocyanins, tannins, and flavonoids (Baiano and Terracone, 2011; Lutz et al., 2011). The table grape quality decreases during decreases during postharvest storage because of dehydration, loss of weight, tissue loosening, browning of rachis, off-flavor and abnormal aromas in over-ripe fruits and high incidence of berry decay (Elmer and Reglinski, 2006). Moreover, berry fungal decay mainly caused by Botrytis cinerea fungi, could commercially reduce fruit quality and fruit consumption (Chervin et al., 2009). Gray mold often occurs in the field at the flowering stage and consequently postharvest decay might occur by remaining conidia on the berry surfaces (Crisosto et al., 2002; Guillén et al., 2007).

Based on recent restrictions in using synthetic fungicides, they should be available replaced bv natural alternatives such as plant based essential oils like natural oils of Eucalyptus and Cinnamon species. There are different reports which show the activity of these natural-based oils versus a wide range of plant pathogens (Ramezani et al., 2002; Serrano et al., 2005). Some phenolic compounds are the main part of essential oils of plant origin with strong potential to inhibit microbial pathogens (Antunes and Cavavo, 2010). Postharvest application Thymus vulgaris and Carum of copticum oils on inoculated tomato fruit by *Penicillium digitatum* and *Alternaria* alternata have been studied (Abdolahi et al., 2010). Thyme oil is used for cinerea, control of В. *Rhizopus* stolonifer, Alternaria alternata (Plotto et al., 2003) and C. gloeosporioides (Sellamuthu et al., 2013) during in vitro tests. In vitro tests exhibited that cinnamon oil effectively controlled C. gloeosporioides in banana (Maqbool et al., 2010). Another report of an in vitro experimental study showed *P. atlantica* methanol extracts to be the best inhibitor against the mycelial growth of Geotrichum candidum (Talibi et al., 2012).

Recently, different organic compounds including wax, celluloses, lipids, starch and alginate have mainly been utilized as edible coatings to properly stop fruit weight loss in storage (Cha and Chinnan, 2004). Carboxymethyl cellulose (CMC) is one of the most momentous water-soluble cellulose origin, with a great number of uses in the food. cosmetics. pharmaceuticals and detergents (Togrul and Arslan, 2003). Coating with alginate and carboxymethyl cellulose is used for preservation of grapes during storage (Yinzhe and Shaoying, 2013). Moreover, fruit edible coatings by polysaccharide materials such as carboxymethyl cellulose have been evaluated for their effects on fruit quality based on delaying fruit ripening, senescence and decay (Maftoonazad et al., 2008). Hussain et al. (2015) recommended CMC and irradiation as a suitable combination for maintaining plum quality and delaying the fruit decay during storage.

Essential oil of Pistacia atlantica

Sub sp. Kurdica which also has antifungal properties might be effective in declining fruit decay (Hesami et al., Alpha-pinene 2013). as main compound of Pistacia atlantica essential oil show antifungal activities (Xia et al., 1999; Delazar et al., 2004). Application of alpha-pinene can clearly destroy fungal cell wall and cytoplasm and alter the fungal morphology. Moreover, DNA and RNA synthesis, cell wall polysaccharide and ergosterol of cytoplasmic membrane is inhibited (Xia et al., 1999). However, thus far there has been no reports on the effect postharvest Pistachia of atlantica essential oil (PAO) treatments in fruit quality preservation.

"Rasheh" is a main grape cultivar grown in rain fed regions in the west of Iran. Therefore, the objective of the present experiment was to determine the efficiency of PAO in vitro and PAO and CMC in vivo in controlling "Rasheh" postharvest decay and impact on the characteristics of postharvest quality. Our results might introduce this product an interesting and innovative as commercial product as well as a substitute to the synthetic postharvest fungicides.

Materials and Methods Plant materials and metabolite extraction

Organically grown table grape (*Vitis vinifera* cv. Rasheh) at the ripe stage was harvested in Negel in Kurdistan province, Iran and instantly transferred to the laboratory followed by selection of grape bunches with uniform shape, size, color, and no defects. *P. atlantica* essential oil (PAO) was extracted from 100g of gum material through water-distillation with a Clevenger-type (Schot duran, Germany) apparatus for three hours. Carboxymethyl cellulose (food grade) (Sigma-Aldrich Co., USA) was Solved in sterilized double-distilled water by stirring at 80°C to acquire a final concentration of up to 1% and 2%. Carboxymethyl cellulose (CMC) is a cellulose derivative with carboxymethyl groups that has been synthesized by the alkali-catalyzed reaction of cellulose with chloroacetic acid (Baar & Kulicke, 1994).

In vitro antifungal assay

Potato dextrose agar (PDA) medium was used for in vitro antifungal assay. Cold prepared medium was placed into the slopes on which seven different PAO concentrations: 0 (control), 200, 400, 600, 800, 1000 and 1200 μ l l⁻¹ were added. After setting, 5 mm agar disk from *B. cinerea* a pure culture was placed in the PDA center plate containing PAO. Control plates included only PDA. Petri plates were then incubated for 4 d at 23 °C. For each oil concentration five replicates were prepared. B. cinerea growth was calculated by determining of two diameters of each colony and PAO prevention capacity was obtained as the percentage of radial inhibition of growth compared to the no trated petri plate (Nordin et al., 2013; Tanovic et al., 2015).

In vivo assay

PAO and CMC were selected to examine their effects on rot under cold storage. Grape bunches (300 g) were dipped for 2-3 min in 600 and 1200 µl l⁻¹ PAO, 1% and 2% (w/v) CMC and sterile distilled water as a control. Subsequently, they were dried at room temperature with natural convection for 2–3 h, then stored in holed polyethylene terephalate trays under cold storage for periodic evaluation physicochemical parameters of (temperature 4±1°C, RH85–90%). Three different bunches for each time/treatment determined different were for characteristics as explained below, at different cold storage periods at 1, 7, 14, 21 and 28 days. After each storage time, all stored samples were placed at room temperature before the measurement of qualitative characteristics to simulate market process.

Weight loss and rotted berries

Coated and uncoated grape bunches weight loss were determined at different storage periods. Weight losses were stated as a percentage loss of the initial weight (storage time=0). The difference as a percentage from the original weight was calculated (weight loss% = [initial weight - weight at examined date/initial weight] \times 100). Naturally occurred rot was evaluated and grape berries that were infected with gray mold were expressed identified and as the percentage of rotted berries. Fruit-rot was estimated based on the following Incidence formula: of fruit-rot= (Number of berries exhibiting rot / total number of investigated berries) \times 100 (Castillo et al., 2010; Youssef & Roberto, 2014).

Titratable Acidity, pH and Total Soluble Solids

Berries were sellected from each replication and the fruit juice of 10 berries for each repetition was used to measuring total soluble solids (TSS) and titratable acidity (TA). Fruits were homogenized and the resultant pulp was filtered. The pH of the fruit juice was measured using a digital pH meter. For measurment of TA, 10 mL of fruit juice was titrated against 0.1 N NaOH up to pH 8.2. The results were stated as % of tartaric acid. TSS was measured for each group with a digital refractometer at 20°C.

Determination of Antioxidant capacity

Activity of antioxidant was evaluated using assessment of samples free radical scavenging activity with stable radical 2,2-diphenyl-1-picrylhydrazyl (DPPH), as described by Sanchez-Moreno *et al.* (2003) and modified by Sanchez-Gonzalez *et al.*, (2011) for grape.

Determination of Total Anthocyanin

Amount of total anthocyanin was measured with pH-differential method as described by Mónica, and Wrolstad (2001). The attained grape extracts in methanol were diluted with buffer to get an absorbance at the linear range of the spectrophotometer. The diluted grape extracts pH values were 1.0 (0.025 M potassium chloride buffer) and 4.5 (0.4 M sodium acetate buffer), respectively. Absorbance was read using а spectrophotometer (S2100 SUV, U.S.A) at 520 and 700 nm. Total anthocyanin pigment (mg/kg) was determined as milligram of malvidin-3-O-glu per 1000 g fruit.

Phenol analysis

Grape total phenolic content was measured with Folin-Ciocalteu reagent as discribed by Slinkard and Singleton (1977) and gallic acid used as standard phenolic compound for drawing of standard curve. The absorbance was measured at 760 nm by spectrophotometer (Beckman UV-DU 520, USA).

Statistical analysis

Data for all parameters were subjected to the analysis of variance (ANOVA). Mean comparisons were carried out using LSD at P<0.05. SAS software (Version 9.1) was used for all analyses.

Results and discussion In vitro and in vivo antifungal assay

The inhibition of fungal expansion, as a function of PAO concentration is shown in Figurs 1 and 2. In comparison to control treatment, the growth of fungal mycelia (*B cinerea* L.) was significantly (P= 0.05) decreased, as a result of PAO application. *In vitro* inhibition was directly related to the concentrations of PAO. PAO 1200 μ l l⁻¹ exhibited strong antifungal activity against *B. cinerea*, with respective inhibition values of 84%

by measuring the percentage of radial growth inhibition of molds in PDA (Figure 1). medium The PAO concentrations 200, 400, 600, 800 and 1000 µl l⁻¹ also significantly suppressed cinerea mycelia the В. growth compared to the control but was not as effective as 1200 µl l⁻¹. Pistacia essential Atlantica oil showed antifungal activity against grey mold of B. cinerea (Hesami et al., 2013). As Talibi et al. (2012) reported the methanol extract of Pistacia atlantica resulted in a higher antifungal activity against *Geotrichum candidum*. The function and antimicrobial mechanism of essential oils has been characterized as the disruption of cellular membrane function and interferes with active sites of enzymes and cellular metabolism (Marino *et al.*, 2001). Essential oils may change the permeability of microbial membranes for captions and altered ion gradients lead to the impairment of vital cell processes and eventually cell death (Ultee *et al.*, 1999).

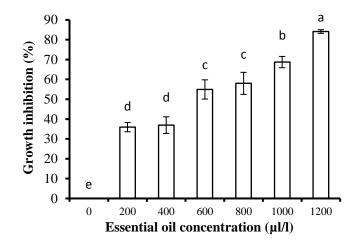


Figure 1. The effect of pistachio (*Pistacia atlantica* L.) essential oil (μ l l⁻¹) on percent of inhibition *Botrytis cinerea* inhibition (percentage) culture. Different letters stand for statistically significant differences at P < 0.05. Bars in each mean symbol indicate the standard error.

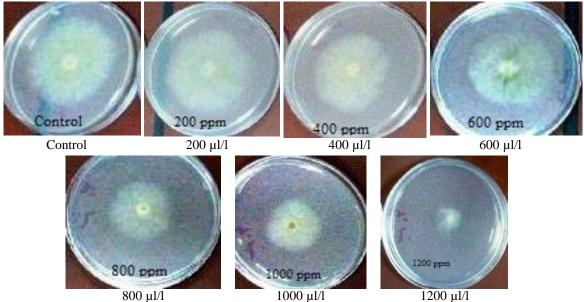


Figure 2. Effect of different pistachio (*Pistacia atlantica* L.) essential oil concentrations on inhibition of *Botrytis cinerea* in vitro culture

As compared to the untreated fruit, all tested PAO and CMC concentrations reduced the number of infected fruits (Figure 3). The results showed thet PAO and CMC could significantly reduce the decay incidence on the grape compared to the control. Data on decay percentage indicated that control samples started decaying after 7 days while fruits coated by CMC 1 and 2% and PAO started decaying after 14 days of storage. This indicates that the organic extracts of atlantica contain Pistacia active with compounds, some antifungal activity. Previous reports indicate that fruit decay in raspberry was reduced postharvest treatments during with essential oil of Melaleuca alternifoli (Wang, 2003). The effect of carboxymethyl cellulose coating has also been investigated for delaying decay and its positive effect on maintaining peach fruit quality (Maftoonazad et al., 2008). Our results are in accordance with the results of other researchers, who have reported antifungal activities of peppermint and sweet basil volatile oils (Ziedan and Farrag, 2008), cinnamon L.) (Cinnamomum zeylanicum oil (Tzortzakis, 2009; Xing et al., 2010) and ajowan fennel essential oils (Abdolahi et al., 2010). Coating made with CMC and PAO in the present study was effective in reducing grape berry decay compared to the uncoated fruits. These results were in agreement with those obtained by Hussain et al., (2015) who recorded the extension of plum shelf life by CMC coating at 1 and 2%.

Weight loss, Titratable Acidity, pH and Total Soluble Solids

Weight loss of fruit in all treatments increased during the storage time, but was significantly greater in control than treated fruits (Figure 4). Weight loss occurred mainly during the first 7 days of storage and was more pronounced for controls than coated samples with PAO and CMC which showed the smallest weight losses. The uncoated samples experienced an accelerated weight loss during storage, which can be attributed to an increase in the fruit's metabolic with activity. associated tissue senescence over long storage times. This process is slowed down after coating application, as reported in previous studies for the Muscate cultivar (Sánchez-González *et* al.. 2011a; Pastor et al., 2011). Lower reduction of weight loss was obtained in the coated grape than the uncoated samples and essential oil improved this property, as maight be expected from its hydrophobic nature (Sánchez-González et al., 2009, 2010a, 2010b, 2011a). In agreement with present study, Hassani et al. (2015) showed that weight loss in essential oil treated apricots was lower than control. PAO coating had a strong effect in maintaining higher weight at the end of storage period. These results are in agreement with the results reported by Tian et al. (2011) which indicated coatings with eucalyptus and cinnamon oils significantly reduced weight loss compared to the control. The respiration rate was clearly affected by the essential oil concentration and the infection degree (Cristescu et al., 2002). Similarly, in our experiment, it could be concluded that the tested essential oil had a positive influence on weight loss of grapevine fruits by reducing respiration rate. Our results illustrate that CMC has a potential as an edible coating for postharvest as well. Lower level of weight loss through the use of CMC coatings on grape has previously been observed by Yinzhe and Shaoying (2013). The positive effect of polysaccharide coatings as a water barrier in citric fruit and the efficient effect of CMC coating on preserving fruit quality have been reported (Valencia-Chamorro et al., 2009; Hussain et al., 2015).

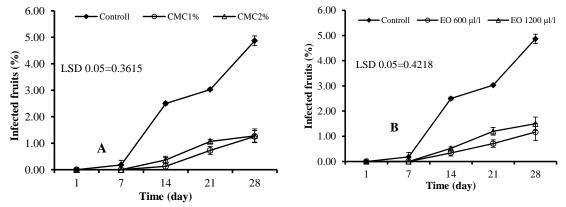


Figure 3. Effect of Carboxymethyl cellulose (CMC) (A) and pistachio (*Pistacia atlantica* L.) essential oil (EO) (B) on infected fruit of cold-stored grapes 28 days after storing. Bars in each mean symbol indicate the standard error.

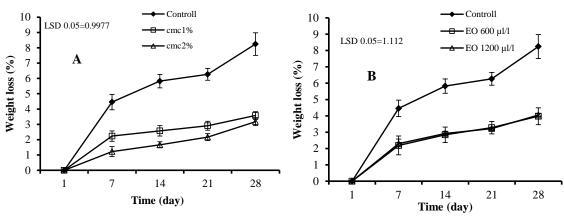
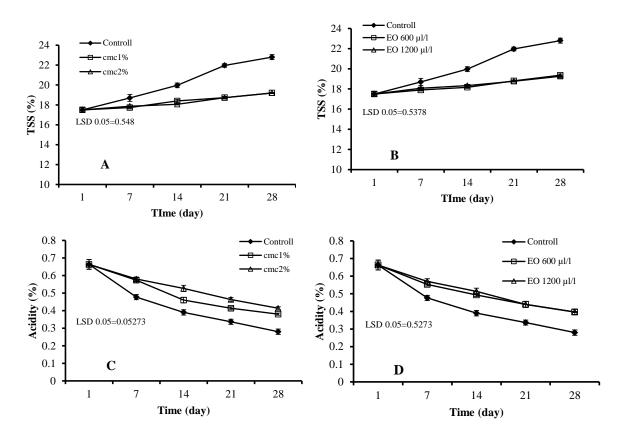


Figure 4. Effect of Carboxymethyl cellulose (CMC) (A) and pistachio (*Pistacia atlantica* L.) essential oil (EO) (B) on weight loss (%) of cold-stored grapes. Bars in each mean symbol indicate the standard error.

Change in total soluble solids contents (TSS), pH and titratable acidity (TA) of different samples as a function of storage time is shown in Figure 5 and Figure6. TSS content and pH increased while TA decreased during storage with the progress of the ripening process. This behavior indicates gradual ripening of grapes during the storage period as reported by other researchers for other grape cultivars (Valero et al., 2006; Meng et al., 2008; Sánchez-González et al., 2011a). The coating of grapevine berry with CMC and PAO had a strong impact on preserving of TSS and pH values at the storage period end. The highest amount of TSS was obtained for untreated samples, followed by those

coated with PAO and CMC. In agreement with present study previous study showed that using of *C. copticum* and *E. caryophyllata* oils for apricot fruit coating has retained TSS and TA during storage (Hassani *et al.*, 2012). Malmiri *et al.* (2011) has shown that coatings with cellulose has maintained TSS content considerably.

TA changes were lower in coated berries with CMC and PAO. It is possible that the rise in respiration of deffective fruits sstimulate usage of organic acids and leads to a reduction of fruit TA (Zokaee Khosroshahi *et al.*, 2007). Higher levels of TA in CMC and PAO coated table grape could be attributed to protective O_2 barrier or



oxygen supply decline on the surface of fruit which inhibits respiration (Jiang and Li, 2001). Therefore, our results confirmed PAO benefitial effects on complex biochemical changes associated with ripening.

Figure 5. Effect of Carboxymethyl cellulose (CMC) (A, C) and pistachio (*Pistacia atlantica* L.) essential oil (EO) (B, D) on total soluble solid (TSS) and titratable acidity (TA) of cold-stored grapes. Bars in each mean symbol indicate the standard error.

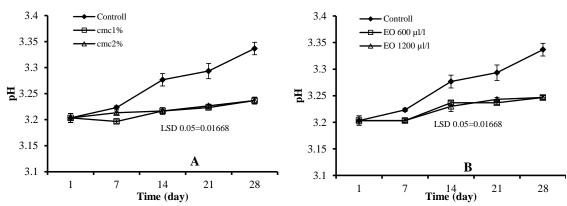


Figure 6. Effect of Carboxymethyl cellulose (CMC) (A) and pistachio (*Pistacia atlantica* L.) essential oil (EO) (B) on pH of cold-stored grapes. Bars in each mean symbol indicate the standard error.

Anthocyanin, antioxidant activity and phenol content

The anthocyanin, antioxidant activity, phenol and tannin content of the

samples in all treatments were declined during the storage period (Figure 7, 8, 9, 10). Anthocyanin of berry in all samples were reduced during the

storage time, but was significantly lower in uncoated than in coated fruits at the storage end (Figure 7). Therefore, CMC and PAO-coated fruits retained higher anthocyanins and phenolics content than uncoated fruits. Moreover, anthocyanin level in fruits coated with 2% CMC and 1200 $\mu l \ l^{-1}$ PAO was higher than the fruits coated with 1% CMC and 600 μ l l⁻¹ PAO. Cellulose coatings have been widely employed to retardation of ripening and fruit quality loss (Yaman and Bayoindirli, 2001, Zhou et al., 2008). CMC as edible cellulose coating could extend storage life and inhibit fruit decay due to their capacity to alter the tissues internal atmosphere (Tien et al. 2000). Edible coatings showed a positive effect on preserving higher content of total phenolic compounds and anthocyanin, which were declined in untreated fruits because of senescence processes and over-ripening (Gol *et al.*, 2013). Decrease of anthocyanin and phenolic content in present study in treated fruits could in all probability be related to the delay of fruit senescence in CMC and PAO coating treatments. Similar results were also reported by Hussain et al (2016) who found that after 28 days of refrigerated storage, the anthocyanin content was higher in cherries treated with CMC. In addition, essential oils improved anthocyanins contents in raspberries after 7 days of storage (Jin et al., 2012).

For the coated as well as control grape berries, total phenolic content was progressively decreased over the entire storage period, but control fruits had greater decrease (Figure 8) which has previously been observed in grapes (Valero et al. 2006, Meng *et al.*, 2008, Sánchez-González *et al.*, 2011a) and strawberries (Ferreyra *et al.*, 2007). Activity of phenylalanine ammonialyase (PAL) decreases in the maturation and postharvest stages and reduction of

PAL activity leads to areduction in phenolic accumulation in grape (Meng et al., 2008). During storage, the fruit coated with PAO and CMC exhibited higher levels of phenols with respect to that of control. Previous work showed that postharvest putrescine and chitosan treated grape berries and chitosan treated tomato fruits exhibited higher total phenolic and antioxidant activity compared with control (Liu et al., 2007; Shiri et al., 2013). Phenolic compounds might be contributed to antioxidant activity and fruit quality (Díaz-Mula et al., 2012); coated fruits with higher phenolic content would have higher quality than controls. As previous study demonstrates, the fruit coating created a semi-permeable barrier that restricted gas exchange, reduced water loss, delayed ripening and senescence by modifying endogenous CO_2 and O_2 (Wang and Gao, 2013; Aloui et al., 2014). It seems that coatings were able to delay the loss of phenolic compounds during storage, by acting as an effective barrier against oxygen transmission.

Fruit tannin in all treatments decreased markedly during the storage time, but tannin concentration in coated fruits was higher than control (Figure 9). Khademi et al. (2013) showed that tannin content decreased as the storage day increased in persimon. Reduction of soluble tannin could be related to the polyphenol oxidase enzyme activity which oxidizes tannin to phenol (Bello Henry, 2015) and complex and formation between the pectin derived from cell wall, and tannins (Taira et al., 1997). Coating with CMC and PAO might lead to reduction of reaction with oxygen and higher rates of tannin is preserved under these conditions. As tannins interact with oxygen this compound further polymerizes and becomes less astringent (Conde et al., 2007). In agreement with the present study Barman et al. (2014) reported

coating of pomegranate aril with putrescine + carnauba maintained significantly higher tannin content than control on 60th day of the storage period.

The sample antioxidant capacity was highest during the first seven storage days, but afterwards strongly decreased in all treatments (Figure 10), which could be attributed to the reduction of phenolic compounds and tannin (Figure 8,9,10). In our study, the application of CMC (2%) and PAO (1200 μ l l⁻¹) resulted in preserving the higher antioxidant activity after 28 days in coated fruits than uncoated fruits. The main cause for higher maintenance of total antioxidant activity might be by lowering explicated losses of anthocyanin, phenolic contents and tannins in treated fruits with CMC and PAO during storage period. Grape is

considered as great sources of phenolic compounds. which are mostly responsible for the grapes antioxidant attributes (Baiano and Terracone, 2011). Therefore, preservation of phenolic content in fruits coated with CMC and PAO has led to maintenance of higher antioxidant activity. Another reason for higher antioxidant retention in PAO treated berry might be due to PAO capacity to acting as scavenger of free radicals. There have been numerous studies on antioxidant activity of P. which is a considerable lentiscus, source of natural antioxidants (Hatamnia et al., 2014; Gourine et al., 2010). Similar to the present study, application of cinnamon leaf oil inhibited fungal decay and preserved antioxidant activity of grape during storage period (Melgarejo-Flores et al., 2013).

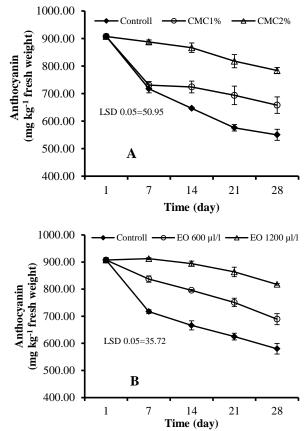


Figure 7. Effect of Carboxymethyl cellulose (CMC) (A) and pistachio (*Pistacia atlantica* L.) essential oil (EO) (µl l⁻¹) (B) on anthocyanin of cold-stored grapes. Bars in each mean symbol indicate the standard error.

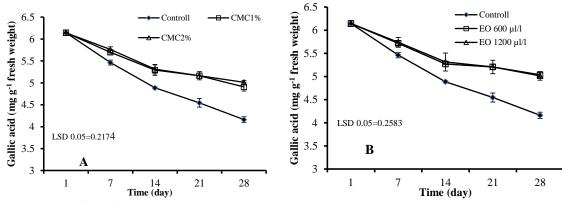


Figure 8. Effect of Carboxymethyl cellulose (CMC) (A) and pistachio (*Pistacia atlantica* L.) essential oil (EO) (µl l⁻¹) (B) on phenol (Gallic acid) of cold-stored grapes. Bars in each mean symbol indicate the standard error.

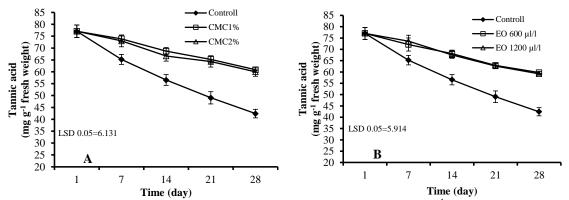


Figure 9. Effect of pistachio (*Pistacia atlantica* L.) essential oil (EO) (µl l⁻¹) and Carboxymethyl cellulose (CMC) on tannin (Tannic acid) of cold-stored grapes. Bars in each mean symbol indicate the standard error.

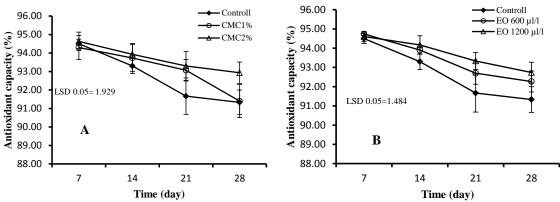


Figure 10. Effect of Carboxymethyl cellulose (CMC) (A) and pistachio (*Pistacia atlantica* L.) essential oil (EO) (B) on antioxidant capacity of cold-stored grapes. Bars in each mean symbol indicate the standard error.

Conclusions

Our results indicated that postharvest PAO treatment and CMC can be effective tools for extended storage and shelf life of "Rasheh"grape. The highest antifungal effect was observed in 1200 μ l l⁻¹ PAO. PAO as a coating material resulted in fruit decay reduction due to the PAO antifungal properties. CMC and PAO coating prevent weight losses

and the degradation of TSS and TA. This edible coating had a positive effect on preservation higher concentrations of total phenols and anthocyanin, which were decreased in uncoated fruits. Coatings with 2% CMC and 1200 μ l l⁻¹ PAO showed greatest preservation of antioxidant activity. The use of this

useful coating enhances the benefits based on preservation of qualitative parameters and limiting of the microbial spoilage. According to our results the application of *P. Atlantica* essential oil might be a groundbreaking and valuable tool, and a substitute for synthetic fungicides during grape storage.

REFERENCES

- 1. Abdolahi, A., Hassani, A., Ghosta, Y., Javadi, T. & Meshkatalsadat, M. H. (2010). Essential oils as control agents of postharvest Alternaria and Penicillium rots on tomato fruits. *Journal of Food Safety*, 30, 341-352.
- Aloui, H., Khwaldia, K. H., Sa'nchez-Gonza' lez, L., Muneret, L., Jeandel, C., Hamdi, M. & Desobry, S. (2014). Alginate coatings containing grapefruit essential oil or grapefruit seed extract for grapes preservation. *International Journal of Food Science & Technology*, 49, 952-959.
- 3. Antunes, M. D. C. & Cavaco, A. M. (2010). The use of essential oils for postharvest decay control. A review. *Flavour Fragrance Journal*, 25, 351-366.
- 4. Baar, A. & Kulicke, W. M. (1994). Nuclear magnetic resonance spectroscopic characterization of carboxymethyl cellulose. *Macromolecular Cellular Physics*, 195, 1483-1492.
- 5. Baiano, A. & Terracone, C. (2011). Varietal differences among the phenolic profiles and antioxidant activities of seven table grape cultivars grown in the south of Italy based on chemometrics. *Journal of Agricultural & Food Chemistry*, 59, 9815-9826.
- 6. Barman, K., Asrey, R., Pal R. K., Kaur, C. & Jha, S. K. (2014). Influence of putrescine and carnauba wax on functional and sensory quality of pomegranate (*Punica granatum* L.) fruits during storage. *Journal of Food Science & Technology*, 51(1), 111-117.
- 7. Bello, F. A. & Henry, A. A. (2015). Storage effects and the postharvest quality of African star apple fruits (*Chrysophyllum africanum*) under ambient conditions. *African Journal of Food Science & Technology*, 6(1), 35-43.
- 8. Castillo, S., Navarrob, D., Sparta, P. J., Guilléna, F., Valeroa, D., Serranob, M. & Martínez-Romero, D. (2010). Antifungal efficacy of Aloe vera in vitro and its use as a preharvest treatment to maintain postharvest table grape quality. *Postharvest Biology & Technology*, 57, 183-188.
- 9. Cha, D. S. & Chinnan, M. (2004). Biopolymer-based antimicrobial packaging: a review. *Critical Reviews in Food Science & Nutrition*, 44, 223-237.
- 10. Chervin, C., Lavigne, D. & Westercamp, P. (2009). Reduction of gray mold development in table grapes by preharvest sprays with ethanol and calcium chloride. *Postharvest Biology & Technology*, 54, 115-117.
- Conde, C., Silva, P., Fontes, N., Dias, A. C. P., Tavares, R. M., Sousa, M. J., Agasse, A., Delrot, S. & Gerós, H. (2007). Biochemical changes throughout grape berry development, fruit, and wine quality. *Food Global Science Books*, 1(1), 1-22.
- 12. Crisosto, C. H., Garner, D. & Crisosto, G. (2002). Carbon dioxide-enriched atmospheres during cold storage limit losses from Botrytis but accelerate rachis browning of 'Redglobe' table grapes. *Postharvest Biology & Technology*, 26, 181-189.
- 13. Cristescu, S. M., De Martinis, D., Hekkert, S. L., Parker, D. H. & Harren, F. J. M. (2002). Ethylene production by *Botrytis cinerea* in vitro and in tomatoes. *Applied and Environmental Microbiology*, 68, 5342-5350.

- 14. Delazar, A., Reid, G. & Sarker, D. (2004). GC-MS Analysis of the essential oil from oleoresin of *Pistacia atlantica* VAR. mutica. *Chemistry of Natural Compounds*, 40(1), 24-27.
- 15. Díaz-Mula, H. M., Serrano, M. & Valero, D. (2012). Alginate Coatings Preserve Fruit Quality and Bioactive Compounds during Storage of Sweet Cherry Fruit. *Food Bioprocess Technology*, 5, 2990-2997.
- 16. Elmer, P. A. G. & Reglinski, T. (2006). Biosuppression of *Botrytis cinerea* in grapes. *Plant Pathology*, 55, 155-177.
- 17. Ferreyra, R. M., Viⁿa, S. Z., Mugridge, A. & Chaves, A. R. (2007). Growth and ripening season effects on antioxidant capacity of strawberry cultivar Selva. *Scientia Horticulturae*, 112, 27-32.
- 18. Gol, N. B., Patel, R. & Rao, T. V. R. (2013). Improvement of quality and shelf-life of strawberries with edible coatings enriched with chitosan. *Postharvest Biology & Technology*, 85, 185-195.
- 19. Gourine, N., Yousfi, M., Bombarda, I., Nadjemi, B. & Gaydou, E. (2010). Seasonal variation of chemical composition and antioxidant activity of essential oil from *Pistacia atlantica* Desf. Leaves. *Journal of the American Oil Chemists' Society*, 87, 157-166.
- Guillén, F., Zapata, P. J., Martinez-Romero, D., Castillo, S., Serrano, M. & Valero, D. (2007). Improvement of the overall quality of table grapes stored under modified atmosphere packaging in combination with natural antimicrobial compounds. *Journal of Food Science*, 72, 185-190.
- Hassani, A., Fathi, Z., Ghosta, Y., Abdollahi, A., Meshkatalsadat, M. H. & Jalili Marandi, R. (2012). Evaluation of plant essential oils for control of postharvest brown and gray mold rots on apricot. *Journal of Food Safety*, 32, 94-101.
- 22. Hatamnia, A. A., Abbaspour, N. & Darvishzadeh, R. (2014). Antioxidant activity and phenolic profile of different parts of Bene (*Pistacia atlantica* subsp. kurdica) fruits. *Food Chemistry*, 145, 306-311.
- 23. Hesami, G., Hesami, S. & Fatemi, A. (2013). Effect of *Pistacia atlantica* Subsp. Kurdica essential oil and acetic acid on Botrytis cinerea growth in culture media, grape and cucumber fruits. *International Journal of Microbiology & Mycology*, 1(2), 13-21.
- 24. Hussain, P. R., Suradkar, P. P., Wani, A. M. & Dar, M. A. (2015). Retention of storage quality and post-refrigeration shelf-life extension of plum (*Prunus domestica* L.) cv. Santa Rosa using combination of carboxymethyl cellulose (CMC) coating and gamma irradiation. *Radiation Physics & Chemistry*, 107, 136-148.
- 25. Hussain, P. R., Rather, S. A., Suradkar, P., Parveen, S., Mir, M. A. & Shafi, F. (2016). Potential of carboxymethyl cellulose coating and low dose gamma irradiation to maintain storage quality, inhibit fungal growth and extend shelf-life of cherry fruit. *Journal of Food Science and Technology*, 53(7), 2966-2986.
- 26. Jiang, Y. & Li, Y. (2001). Effects of chitosan coating on postharvest life and quality of longan fruit. *Food Chemistry*, 73, 139-143.
- 27. Jin, P., Wang, S. Y., Gao, H., Chen, H., Zheng, Y. & Wang, C. Y. (2012). Effect of cultural system and essential oil treatment on antioxidant capacity in raspberries. *Food Chemistry*, 132, 399-405
- 29. Kulkarni, A. P. & Aradhya, S. M. (2005). Chemical changes and antioxidant activity in pomegranate arils during fruit development. *Food Chemistry*, 93, 319-324.

- Liu, J., Tian, S. P., Meng, X. H. & Xu, Y. (2007). Effects of chitosan on control of postharvest diseases and physiological responses of tomato fruit. *Postharvest Biology & Technol*, 44, 300-306.
- Lutz, M., Jorquera, K., Cancino, B., Ruby, R. & Henriquez, C. (2011). Phenolics and antiox-idant capacity of table grape (Vitis vinifera L.) cultivars grown in Chile. *Journal of Food Science*, 76, 1088-1093.
- Maftoonazad, N., Ramaswamy, H. S. & Marcotte, M. (2008). Shelf-life extension of peaches through sodium alginate and methyl cellulose edible coating. *International Journal of Food Science & Techology*, 43, 951-957.
- 33. Malmiri, H. J., Osman, A., Tan, C. P. & Rahman, A. R. (2011). Evaluation of effectiveness of three cellulose derivative-based edible coatings on changes of physico-chemical characteristics of 'Berangan' banana (*Musa sapientum* cv. Berangan) during storage at ambient conditions. *International Food Research Journal*, 18, 1381-1386.
- 34. Maqbool, M., Ali, A. & Alderson, P. G. (2010). Effect of cinnamon oil on incidence of anthracnose disease and postharvest quality of bananas during storage. *International Journal of Agriculture Biology*, 12, 516-520.
- 35. Marino, M., Bersani, C. & Comi, G. (2001). Impedance measurements to study the antimicrobial activity of essential oils from Lamiaceae and Compositae. International *Journal of Food Microbiology*, 67, 185-187.
- 36. Melgarejo-Flores, B. G., Ortega-Ramírez, L. A., Silva-Espinoza, B. A., González-Aguilar, G. A., Miranda, M. R. A. & Ayala-Zavala, J. F. (2013). Antifungal protection and antioxidant enhancement of table grapestreated with emulsions, vapors, and coatings of cinnamon leaf oil. *Postharvest Biology & Technology*, 86, 321-328.
- 37. Meng, X., Li, B., Liu, J. & Tian, S. 2008. Physiological responses and quality attributes of table grape fruit to chitosan preharvest spray and postharvest coating during storage. *Food Chemistry*, 106, 501–508.
- Mónica, G.M. & Wrolstad, R.E. 2001. Characterization and Measurement of Anthocyanins by UV-Visible Spectroscopy. *Current Protocols in Food Analytical Chemistry*, F1.2.1-F1.2.13.
- Nordin, M.A.F., Harun, W. H. A.W. & Razak, F. A. 2013. Antifungal susceptibility and growth inhibitory response of oral Candida species to *Brucea javanica* Lin. Extract. *BMC Complementary & Alternative Medicine*, 13, 342-350.
- 40. Pastor, C., Sánchez-González, L., Marcilla, A., Chiralt, A., Chafer, M. & Gonzalez-Martinez, C. (2011). Quality and safety of table grapes coated with hydroxypropylmethylcellulose edible coatings containing propolis extract. *Postharvest Biology & Technology*, 60, 64-70.
- 41. Plotto, A., Roberts, R. G. & Roberts, D. D. (2003). Evaluation of plant essential oils as natural postharvest disease control of tomato (*Lycopersicum esculentum*). Acta *Horticulturae*, 628,737-745.
- 42. Ramezani, H., Singh, H. P., Batish, D. R., Kohli, R. K. & Dargan, J. S. (2002). Fungicidal effect of volatile oils from Eucalyptus citriodora and its major constituent citronellal. *New Zealand Plant Protection*, 55, 327-330.
- 43. Sánchez-González, L., Vargas, M., González-Martínez, C., Chiralt, A. & Cháfer, M. (2009). Characterization of edible films based on hydroxypropylmethylcellulose and tea tree essential oil. *Journal of Food Hydrocolloid*, 23, 2102-2109.
- 44. Sánchez-González, L., González-Martínez, C., Chiralt, A. & Cháfer, M. (2010a). Physical and antimicrobial properties of chitosan-tea tree essential oil composite films. *Journal of Food Engineering*, 98, 443-452.

- 45. Sánchez-González, L., Cháfer, M., Chiralt, A. & González-Martínez, C. (2010b). Physical properties of edible chitosan films containing bergamot essential oil and their inhibitory action on Penicillium italicum. *Carbohydrate Polymers*, 82, 277-283.
- 46. Sánchez-González, L., Pastor, C., Vargas, M., Chiralt, A., González-Martínez, Ch. & Cháfer, M. (2011a). Effect of hydroxypropylmethylcellulose and chitosan coatings with and without bergamot essential oil on quality and safety of cold-stored grapes. *Postharvest Biology & Technology*, 60, 57-63.
- 47. Sánchez-González, L., Vargas, M., Gonzalez-Martinez, C., Chiralt, A. & Chafer, M. 2011b. Use of essential oils in bioactive edible coatings: a review. *Food Engineering Review*, 3, 1-16.
- 48. Sellamuthu, P. S., Sivakumar, D., Soundy, P. & Korsten, L. (2013). Enhancing the defence related and antioxidant enzymes activities in avocado cultivars with essential oil vapours. *Postharvest Biology & Technology*, 81, 66-72.
- 49. Serrano, M., Martinez-Romero, D., Castillo, S., Guillen, F. & Valero, D. (2005). The use of the natural antifungal compounds improves the beneficial effect of MAP in sweet cherry storage. *Innovative Food Science & Emerging Technologies*, 6, 115-123.
- 50. Shiri, M. A., Ghasemnezhad, M., Bakhshi, D. & Sarikhani, H. (2013). Effect of postharvest putrecine application and chitosan coating on maintaining quality of table grape "Shahroudi" during long-term storage. *Journal of Food Processing & Preservation*, 37, 999-1007.
- 51. Slinkard, K. & Singleton, V. L. (1977). Total phenol analyses: automation and comparison with manual methods. *American Journal of Enology & Viticulture*, 28, 49-55.
- 52. Talibi, I., Askarne, L., Boubaker, H., Boudyach, E. H., Msanda, F., Saadi, B. & Ait Ben Aoumar, A. (2012). Antifungal activity of Moroccan medicinal plants against citrus sour rot agent *Geotrichum candidum*. *Letters in Applied Microbiology*, 55, 155-161.
- 53. Tanović, B., Hrustić, J., Mihajlović, M., Grahovac, M. & Delibašić, G. (2015). *Botrytis cinerea* in raspberry in Serbia II: Growth rate and virulence of isolates. *Pesticides & phyttomedicine* (Belgrade), 30(1), 9-16.
- 54. Taira, S., Ono, M. & Matsumoto, N. (1997). Reduction of persimmon astringency by complex formation between pectin and tannin. *Postharvest Biology & Technology*, 12, 265-271.
- 55. Tian, J., Ban, X. Q., Zeng, H., He, J. S., Huang, B. & Wang, Y. W. (2011). Chemical composition and antifungal activity of essential oil from *Cicuta virosa* L. var. latisecta Celak. *International Journal of Food Microbiology*, 145, 464-470.
- 56. Tien, C. L., Letendre, M., Ispas-Szabo, P., Mateescu, M. A., Patterson, G. D., Yu, H. L. & Lacroix, M. (2000). Development of biodegradable films from whey proteins by cross-linking and entrapment in cellulose. *Journal of Agricultural & Food Chemistry*, 48, 5566-5575.
- 57. Toivonen, P. M. A. (2007). Fruit maturation and ripening and their relationship to quality. *Stewart Postharvest Review*, 3(2), 1-7.
- 58. Togrul, H. & Arslan, N. (2003). Production of carboxymethyl cellulose fromsugar beet pulp cellulose and rheological behaviour of carboxymethyl cellulose. *Carbohydrate Polymers*, 54, 73-82.
- 59. Tzortzakis, N. G. (2009). Impact of cinnamon oil-enrichment on microbial spoilage of fresh produce. *Innovative Food Science & Emerging Technologies*, 10, 97-102.
- 60. Ultee, A., Kets, E. P. W. & Smid, E. J. (1999). Mechanisms of action of cavacrol on the food-borne pathogen Bacillus cereus. *Applied & Environmental Microbiology*, 65, 4606-4610.

- 61. Valencia-Chamorro, S. A., Pérez-Gago, M. B., Del Rio, M. A. & Palou, L. (2009). Effect of antifungal hydroxypropylmethylcellulose (HPMC)–lipid edible composite coatings on postharvest decay development and quality attributes of cold-stored Valencia oranges. *Postharvest Biology & Technology*, 54, 72-79.
- 62. Valero, D., Valverde, J. M., Martínez-Romero, D., Guillén, F., Castillo, A. & Serrano, M. (2006). The combination of modified atmosphere packaging with eugenol or thymol to maintain quality, safety and functional properties of table grapes. *Postharvest Biology & Technology*, 41, 317-327.
- 63. Wang, C. Y. (2003). Maintaining postharvest quality of raspberries with natural volatile compounds. *International Journal of Food Science & Technology*, 38, 869-875.
- 64. Wang, S. Y. & Gao, H. (2013). Effect of chitosan-based edible coating on antioxidants, antioxidant enzyme system, and postharvest fruit quality of strawberries (*Fragaria x aranassa* Duch.). *LWT-Food Science & Technology*, 52, 71-79.
- 65. Xia, Z., Mao, X. & Luo, Y. (1999). Study on antifungal mechanism of alphapinene. *Hunan Yi Ke da Xue Xue Bao, Bulletin of Hunan Medical University*, 24(6), 507-509.
- 66. Xing, Y., Li, X., Xu, Q., Yun, J. & Lu, Y. (2010). Antifungal activities of cinnamon oil against *Rhizopus nigricans*, *Aspergillus flavus* and *Penicillium expansum* in vitro and in vivo fruit test. *International Journal of Food Science & Technology*, 45, 1837-1842.
- 67. Yaman, Ö. & Bayındırl, L. (2001). Effects of an edible coating, fungicide and cold storage on microbial spoilage of cherries. *European Food Research & Technology*, 213, 53-55.
- Yinzhe, R. & Shaoying, Z. (2013). Effect of Carboxymethyl Cellulose and Alginate Coating Combined with Brewer Yeast on Postharvest Grape Preservation. Hindawi Publishing Corporation. http://dx.doi.org/10.1155/2013/871396, 1-7.
- 69. Youssef, K. & Roberto, S. R. (2014). Applications of salt solutions before and after harvest affect thequality and incidence of postharvest gray mold of 'Italia' table grapes. *Postharvest Biology & Technology*, 87, 95-102
- 70. Zhou, R., Mo, Y., Li, Y., Zhao, Y., Zhang, G. & Hu, Y. (2008). Quality and internal characteristics of Huanghua pears (*Pyrus pyrifolia*Nakai, cv. Huanghua) treated with different kinds of coatings during storage. *Postharvest Biology & Technology*, 49, 171-179.
- 71. Ziedan, E. H. E. & Farrag, E. S. H. (2008). Fumigation of peach fruits with essential oils to control postharvest decay. *Research journal of agriculture & biological sciences*, 4, 512-519.
- 72. Zokaee Khosroshahi, M. R., Esna-Ashari, M. & Ershadi, A. (2007). Effect of exogenous putrescine on postharvest life of strawberry (*Fragaria ananassa* Duch.) fruit, cultivar Selva. *Scientia Horticulturae*, 114, 27-32.