Role of methyl jasmonate and salicylic acid applications on bloom delay, flowering and fruiting of 'Elberta' Peach

Hamideh Mohammadi, Zahra Pakkish* and Vahidreza Saffari

Horticultural Research Institute, Shahid Bahonar University, Kerman, Iran

(Received: 30 September 2014, Accepted: 4 April 2015)

Abstract

Peach (*Prunus persica* L. Batsch.) is produced in most areas of Iran, where flowering is hindered by temperature. Using plant growth regulators to delay bloom is a suggestive measure to avoid frost damage. The objective of this study was to determine the effects of methyl jasmonate (MJ) and salicylic acid (SA) on peach bloom delay and yield. This study evaluated the applications of MJ 0 (control, water only), 100 and 200 mg L⁻¹ and SA at 150 and 300 mg L⁻¹ at swollen bud and green tip stages. In 'Elberta' peach, MJ at 200 mg L⁻¹, its combinations with SA at 150 mg L⁻¹ and MJ 200 mg L⁻¹ and SA300 mg L⁻¹ together at the two stages (green tip, swollen bud stages) delayed blooming for 6 and 8 days, respectively. The maturity and ripening of treated peach fruits were delayed for 8-12 days in green tip and swollen bud stage. Flowering percentage amount (57.83-61.80%), fruit set amount (22.59-23.53%) and yield (1.69-1.72 kg cm⁻² branch) were increased by MJ 200 mg L⁻¹ and SA300 mg L⁻¹ and SA300 mg L⁻¹ treatments compared to the control treatment (flowering percentage amount (39.31%), fruit set amount (6.25%) and yield (0.82 kg cm⁻² branch). The interactions of MJ and SA had more impacts on flowering (89.53%), fruit set (33.22%), fruit weight average (124.93 g), and yield (2.09 kg cm⁻² branch) compared to their individual application. The present study was the first evidence for the SA and MJ effect on bloom delay, flowering and fruiting of peach.

Keywords: Bloom delay, green tip stage, swollen bud stage, yield.

Abbreviations: ABA, Abscisic acid; AOS, allene oxide synthase; IAA, indoleacetic acid; JAs, jasmonates; JIPs, ja-induced proteins; JRGs; ja-responsive genes; MJ, methyl jasmonate; PDJ, propyl dihydro jasmonate; SA, salicylic acid; SAR, systemic acquired resistance; SSC, soluble solids concentration.

Introduction

Peach (*Prunus persica* L. Batsch.) trees are cultivated in large areas in temperate regions but in some places, flowers in different stages of development are damaged by low temperatures. Peach is a fruit with high nutritional value. Frost injury to peach buds, flowers, and small fruits is a major factor in determining commercial production in many regions of Iran. Blossoming occurs in the first week of April when late spring frost is common in peach production regions of Iran. Cold injury is a major limitation to peach culture in the temperate zones because peach trees are not tolerant to the freeze injury, during late winter and early spring months (Brewer, 1981; Chaplin and Westwood, 1980; Durner and Gianfagna, 1989; Westwood, 1993). A number of criteria can impact the susceptibility of the developing peach flowers and fruits (Carlos, 1990; Westwood, 1993). Susceptibility varies

^{*}Corresponding author Email: zpakkish@yahoo.com

within trees of an orchard, among orchards and cultivars (Durner, 1989). Peach bud or flower at a given floral development stage are prone to damage by early spring frosts at a given temperature (Probsting and Mills, 1973; Gianfagna et al., 1986; Westwood, 1993). As buds begin to swell and mature into blossoms, they become less resistant to frost injury (Sloan and Matta, 1996). Fully dormant buds are most hardy while flowers in full petal fall are most susceptible (Webster, 1984; Grijalva-Contreras and Valenzuela-Ruiz, 1991). An artificial delay of flowering would be beneficial to avoid frost damage in cold conditions. Phytohormones can be used to delay bloom and is suggested as a measure to avoid frost damage. Fruit set and yield are increased in fruit trees treated with growth regulators to delay bloom (Crisosto et al., 1990; Ebel et al., 1999; Coneva and Cline, 2009). Fall application of ethephon and gibberellic acid delayed fruit maturity and increased winter hardiness in stone fruits (Buban and Turi, 1986; Coston et al., 1986; Crisosto et al., 1990). Bloom delay is due to an increase of endo-dormancy and inhibition of flower bud development, which occurred immediately after applying the hormones (Durner and Gianfagna, 1988; Coston et al., 1986; Gianfagna et al., 1986). Salicylic acid (SA) is an endogenous growth regulator of phenolic nature, which participates in the regulation of physiological processes in plants (Raskin, 1992). SA, for example, plays a role of natural inductor of thermogenesis in arum lily, induces flowering in a range of plants, controls ion uptake by roots and stomatal conductivity (Hayat and Ahmad, 2007; Raskin, 1992), inhibition of fruit ripening (Christelle et al., 2001) and other processes. During the last 20 years this substance has drawn the attention of researchers due to its ability to induce systemic acquired resistance (SAR) in plants to different stresses (Korkmaz *et al.*, 2007).

Jasmonates (JAs) are signal molecules. Its biosynthesis starts from linolenic acid with allene oxide synthase (AOS) as a key enzyme. They elicit responses to biotic and abiotic stresses through up-regulation of the JAresponsive genes (JRGs) and the synthesis of JA-induced proteins (JIPs) (Wasternack, 2007; Rohwer and Erwin, 2008). As revealed by Arabidopsis mutants, JAs are also involved in developmental processes including male and female reproductive organs formation (Wasternack, 2007). Moreover, their biosynthesis are developmentally regulated during fruit growth and ripening in apple (Kondo et al., 2000).

The objective of this research was to investigate the effects of MJ and SA on bloom delay and yield of 'Elberta' peach trees.

Materials and Methods

Orchard selection and management

Field studies were conducted in а commercial orchard located in Rayn (29° 21´ 18" N, 57° 22´ 30" E, 2300 m above sea level) Kerman, Iran. Ninety (90) trees (5 year-old trees) were selected for this experiment. The peach orchard, CV. 'Elberta' on peach rootstock, was planted at 4×4 m in sandy loam soil and all trees received similar cultural practices such as irrigation and fertilization. The experimental design was a factorial randomized complete-block with two factors, time and treatment. Parameters of the meteorological conditions during the experiment periods are presented in Table 1.

 Table 1. The mean meteorological condition of Rayn, Kerman, Iran in 2012

	March	April	May	Jun	Julay	Augest	September
Temperature (°C)	1.1	10.02	17.14	21.01	28.7	29.10	24.02
Humidity (%)	65.17	53.10	48.11	48.04	42.32	42.09	48.10
Total rainfall (mm)	5	2	0	0	0	0	1.12

Treatments

The methyl jasmonate (MJ) and salicylic acid (SA) treatments were applied to delay bloom at swollen bud and green tip stages of peach buds. Treatments were applied on the same trees at swollen bud and green tip

> Control (sprayed with water) MJ 100 mg L^{-1} MJ200 mg L^{-1} SA 150 mg L^{-1} SA 300 mg L^{-1}

Measurements

determined Bloom delay was by subtracting the time of 80% anthesis of the control from the treatments and was expressed as number of delayed days. Flower number per node and fruit set were taken on four branches per tree. Yield per branch was also determined. Average fruit weight and maturity, expressed as soluble solids concentration (SSC), were taken on 25 fruits per tree at harvest using a handheld refractometer (American Optical Co., Keene, N.H.).

Statistical analysis

The experimental design was a factorial randomized complete-block (with two factor time and plant growth regulators) with single tree and five replications. Data were analyzed by analysis of variance (ANOVA) and the means were compared ($P \le 0.05$) by Duncan's multiple range test (DMRT). All analyses were performed using SAS software (Ver.9.1).

Results and Discussion

The results of this study showed that bloom was delayed at the 2 stages for 8 and 6 days from MJ and SA applications on 'Elberta' trees. The treatments applied at swollen bud and green tip stage significantly delayed blooming in 'Elberta' peach (Table 2). Treatments at the earlier stage, delayed blooming more than the late application and the interaction of MJ and SA had significant effect on bloom delay in stages. Four shoots 35 to 50 cm long were randomly sampled from each tree.

The selected trees were sprayed as follows:

Combinations of MJ 100 mg L^{-1} + SA 150 mg L^{-1} Combinations of MJ 100 mg L^{-1} + SA 300 mg L^{-1} Combinations of MJ 200 mg L^{-1} + SA 150 mg L^{-1} Combinations of MJ200 mg L^{-1} + SA300 mg L^{-1}

> both stages in comparison to their individual application (Table 2). MJ at 200 mg L^{-1} and its combination with SA 150 mg L^{-1} delayed blooming on 'Elberta' peach up to 8 days when applied at swollen bud stage, but only up to 6 days when applied at the green tip stage. When treatments were applied alone in both stages, their effects were lower (up to 2 days) (Table 2). Researchers reported that the exogenous application of MJ and SA altered the auxin, cytokinin and Abscisic acid (ABA) balances in plants, which cause delav in blooming (Raskin, 1992: Sekozawa et al., 2003; Rohwer and Erwin, 2008). However, Sekozawa et al. (2003) observed, high ABA content in the flower buds treated with propyl dihydrojasmonate (PDJ) and SA treatment caused accumulation of both ABA and indoleacetic acid (IAA) in wheat seedlings. John et al. (2004) reported that jasmonates play an integral role in the intracellular signal transduction cascade, which acts as the inducible defense mechanism in plant stresses. SA treatment caused accumulation of both ABA and IAA in wheat seedlings (Raskin, 1992) where SA treatment reduced the damaging effects of salinity and water deficit on seedling growth and accelerated a restoration of growth processes. The SA treatment prevented the decrease in IAA and cytokinin content completely from shoots and roots which reduced stress-induced inhibition of plant growth (Ding et al., 2001). Furthermore, high ABA levels were maintained in SA

treated plants such as wheat seedlings which provided the development of antistress reactions, for example, maintenance of proline accumulation in tissues under stress. Protective SA action includes the development of anti-stress reaction and accelerates the normal growth processes after the removal of stress factors (Gross and Parthier, 1994; Hayat and Ahmad, 2007; Yang et al., 2008). However, in the present study with MJ and SA application, perhaps accumulation of ABA in peach, might have caused reduction of growth buds and created bloom delay (Raskin, 1992; Sekozawa et al., 2003; Rohwer and 2008). The results revealed, Erwin, flowering, fruit set, fruit weight, and yield improved significantly with the applications of MJ and SA or their combinations at both stages compared to the control treatment. The interactions of MJ and SA had more impacts on flowering (89.53%), fruit set (33.22%), fruit weight (124.93 g), and yield $(2.09 \text{ (kg cm}^{-2} \text{ branch}))$ compared to their individual application (Table 2). A greater increase in peach yield was observed when MJ and SA were applied separately and in combination at the green tip stage (Table 2). At the green tip stage of bud development, the MJ and SA applications decreased reduction of flower number, and increased fruit set and vield (Table 2). Although the higher flowering, higher fruit set, and higher yield in treated trees may probably be as a result of avoiding frost, because, after a frost (-2°C) during full bloom, this study observed damaged flowers on the control trees. The treated trees with MJ and SA escaped frost damages since they bloomed 2 to 9 days later. The MJ and SA-treated 'Elberta' peach trees had a significant increase in yield (Table 2). This increase may be as a result of the aftermath of cold hardiness increase of buds by MJ and SA. Results obtained after exogenous application of jasmonates is expected to be practical for preventing or alleviating frost damages to flowers and buds. because propyl

dihydrojasmonate application on 'Kousui' Japanese pear showed that PDJ enhanced the cold hardiness of the flowers and then alleviated cold injury in the flower organs; although sensitive to low temperature, it varies among different parts of the flowers of 'Kousui Japanese pear (Sekozawa et al., 2003). Trees treated with MJ and SA in this research escaped frost damage, since they bloomed 2 to 8 days later. These may be because of the increase of flowering, fruit set and yield in the present research. These results are in accordance with the results of other researchers (Cleland and Ajami, 1974; Ding et al., 2001; John et al., 2004; Hayat and Ahmad, 2007; Karlidag et al., 2009; Eetezaz et al., 2011) who showed increase of flowering, fruit set and yield by treatment with MJ and SA. The results showed, that MJ and SA treatments decreased flower and fruit drop and increased yield (Table 2). Fruit set per tree improved significantly with the application of MJ and SA or their combinations at the two stages. The highest amount of fruit set was recorded in the trees sprayed with MJ at 200 mg L^{-1} and its combination with SA 150 mg L^{-1} , at the swollen bud stage followed by MJ 200 mg L^{-1} and SA 300 mg L^{-1} together at the swollen bud stage and they were significantly different when compared to other treatments (Table 2). The sprayed trees with MJ and SA showed significant increase in fruit set (Table 2). The application of MJ and SA and their combination reduced the flower and fruit drop at all selected trees (Figure 1). Flower (60%) and fruit (95%) drop was the highest in trees which were sprayed with distilled water (control) (Table 2). The lowest flower and fruit drop percentage was recorded in trees treated with MJ at 200 mg L^{-1} and combined with SA 150 mg L^{-1} and by MJ 200 mg L^{-1} and SA 300 mg L^{-1} together at the swollen bud stage. The flower and fruit drop in fruit trees are problems which may be due to different reasons such as nutrients and growth regulator deficiencies. Different types of treatments have been suggested by Chaplin and Westwood (1980), Westwood (1993) and Rasori et al. (2002). Applications of MJ and SA are effective in the retention of fruit up to the final harvest, resulting to increase in fruit yield. Sekozawa et al. (2003) reported that proline and sorbitol contents were increased by PDJ (propyl dihydrojasmonate) treatment, it was suggested that intracellular freezing can be avoided by supercooling of flowers and protection of the fruitlets from freezing and dehydration (Sekozawa et al., 2003). Improving flowering percentage and density could also be interpreted as the role of SA as an endogenous growth regulator which plays an important role in increasing antioxidant content. This interpretation is confirmed by Karlid et al. (2009) who noticed that SA treatment decreased catalase and peroxidase with concomitant increase in glutathione reductase which play a role as an antioxidant. The mechanism of SA and jasmonates were reported by Charles and Tanaka (1979), Cleland et al. (1982), Eetezaz et al. (2011), Handro et al. (1997), Heitholt et al. (2001), John et al. (2004) and Jabbarzadeh et al. (2009), who concluded that jasmonates and SA induced flowering by acting as a chelating agent. In this study, decreased flower and fruit drop and increased fruit set with application of SA and MJ and the result of this study are similar to the findings of Cleland et al. (1982), Handro et al. (1997), Heitholt et al. (2001), John et al. (2004), and Eetezaz et al. (2011). The highest average fruit weight (115-120 g) were found in trees sprayed with MJ at 200 mg L^{-1} and its combination with SA 150 mg L⁻¹, at swollen bud stage and was significantly different at MJ 200 mg L⁻¹ and SA 300 mg L^{-1} together at the swollen bud stage. The findings of the present study show that to obtain higher peach fruit yield, application of MJ+SA is useful. This view is supported by Raskin (1992) who SA functioned confirmed that as endogenous growth regulators of flowering

and florigenic effects. The literature indicates that nutrients and the management of plant regulators can increase fruit yield by enhancing fruit number, retention and reducing fruit drop (Raskin, 1992). It was reported that SA application promotes cell division, cell application enlargement and of SA increased the leaf area of treated plants (Havat and Ahmad, 2007). According to the study of John et al. (2004) and Raskin (1992), the positive effects of jasmonates and SA on growth and yield can be due to its interaction on other plant hormones. These may be because of increased flowering, fruit set and yield in the present research in which MJ and SA altered the auxin, cytokinin and ABA balances in treated trees, thereby increasing growth and yield (Gross and Parthier, 1994; Hayat and Ahmad, 2007; Yang et al., 2008). Perhaps, the increase in yield of the present research under foliar application of MJ and SA, could be ascribed to the well-known roles of MJ and SA on photosynthetic parameters and plant water relations (Yang et al., 2008). The previous results show that exogenous application of MJ and SA enhanced the net phyotosynthetic rate, internal CO₂ concentration and water use efficiency in muskmelon seedlings and tomato (Korkmaz et al., 2007; Rohwer et al., 2008).

Therefore, yield increase in treated peach with MJ and SA could be ascribed to these reasons. Fruit maturity of peach fruits, as determined by SSC, was delayed by the MJ and SA treatment (Fig. 1-4). The 'Elberta' peach harvests were delayed by 4 and 12 days in both stages (swollen bud and green tip stages). But, treatments at earlier timing, delayed ripening more than the late applications (8 days). The interaction of MJ and SA showed significant effects on maturity delay in both stages in comparison to their individual application (Fig. 1-4).

Table 2. Effects of methyl jasmonate (MJ) and salicylic acid (SA) treatments on bloom delay (day),
flowering (%), primary fruit set (%), final fruit set (%), average fruit weight (g), and yield (kg cm- ²
branch) of 'Elberta' peach trees. MJ1: MJ 100 mg L ⁻¹ , MJ2: MJ 200 mg L ⁻¹ , SA1: SA 150 mg L ⁻¹ , SA2:
salicylic acid 300 mg L^{-1}

i		Bloom	sancyne aciu	Primary		Average	Yield (kg
Spraying time	Treatments	delay	Flowering (%)	fruit set	Final fruit set (%)	Fruit	cm ⁻²
		(days)		(%)		weight (g)	branch)
Swollen bud	Control	0* ^j	39.31 ^m	24.84 ^m	6.25 ¹	91.26 ^k	0.82 ^j
	MJ1	2.66 ^{gh}	52.68 ^{ij}	53.94^{fg}	20.56 ^{de}	110.32 ^j	1.53 ^h
	MJ2	3.66 efg	61.80 ^e	56.54^{de}	23.53 ^{bc}	115.31 ^{gh}	1.72 ^{de}
	SA1	$3.00^{\text{ fgh}}$	51.13 ^{jk}	49.53 ^{ij}	19.75 ^e	110.15 ^j	1.47^{i}
	SA2	4.66 ^{cde}	57.83 ^{gh}	52.63 ^g	22.59 ^{cd}	115.04 ^h	1.69 ^{ef}
	MJ1+SA1	5.00 ^{cd}	64.79 ^d	58.34 ^d	25.58 ^b	115.36 ^{gh}	1.76 ^{cd}
	MJ1+SA2	8.00 ^a	68.14 ^c	62.29 ^c	25.55 ^b	115.41 ^g	1.75 ^{cde}
	MJ2+SA1	8.66 ^a	89.53 ^a	75.58^{a}	33.22 ^a	120.29 ^c	2.09 ^a
	MJ2+SA2	6.66 ^b	79.83 ^b	69.57 ^b	34.15 ^a	116.34^{f}	1.79 ^{bc}
	Control	0.00^{j}	38.81 ^m	25.82 ^m	8.47 ^k	91.31 ^k	0.85 ^j
	MJ1	1.33 ⁱ	49.60^{kl}	44.72^{kl}	10.66 ^{i jk}	113.24 ⁱ	1.50^{hi}
	MJ2	2.33 ^{hi}	53.53 ⁱ	47.86 ^j	13.26 ^{fgh}	117.77 ^d	1.66 ^{fg}
Green tip	SA1	3.66 ^{efg}	47.28 ¹	43.62 ¹	10.07 jk	113.16 ⁱ	1.49 ^{hi}
	SA2	4.00^{def}	50.21 ^k	45.82 ^k	11.54 ^{hij}	117.54 ^{de}	1.63 ^g
	MJ1+SA1	4.33 de	56.14 ^h	50.54 ^{hi}	12.23 ^{ghij}	117.57 ^{de}	1.72 ^{de}
	MJ1+SA2	4.66 ^{cde}	58.60^{fg}	52.16 ^{gh}	12.91 ^{ghi}	117.39 ^e	1.74 ^{cde}
	MJ2+SA1	5.66 ^b c	59.96 ^{ef}	55.80^{ef}	15.25^{f}	124.93 ^a	2.13 ^a
	MJ2+SA2	6.33 ^b	59.26 fg	53.11 ^g	14.49 ^{fg}	120.73 ^b	1.82 ^b

*Means in each column followed by the same letter are not significantly different according to Duncan's Multiple Range Test ($P \le 0.05$).

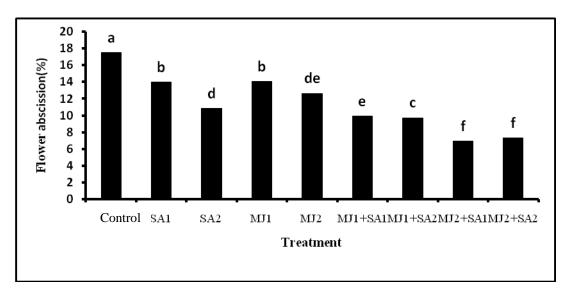


Fig. 1. Effects of MJ and SA treatments on flower abscission of 'Elberta' peach trees in swollen bud and green tip stage. MJ1: MJ 100 mg L⁻¹ and MJ2: MJ 200 mg L⁻¹, SA1: SA150 mg L⁻¹, SA2: SA300 mg L⁻¹. Different letters mean significant differences ($P \le 0.05$) for each column. Comparisons are between the control and each treatment.

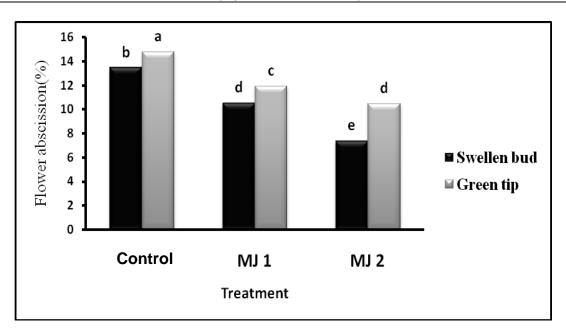


Fig. 2. Effects of MJ spraying time (swollen bud and green tip stage) on flower abscission of 'Elberta' peach trees. MJ1: MJ100 mg L⁻¹ and MJ2: MJ200 mg L⁻¹. Different letters mean significant differences ($P \le 0.05$) for each column. Comparisons are between the control and each treatment.

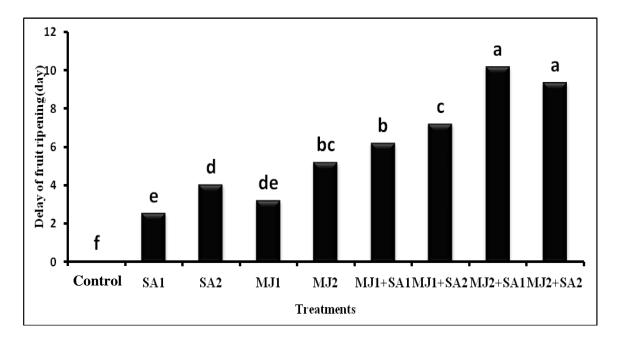


Fig. 3. Interactions of MJ and SA on delay of fruit ripening of 'Elberta' peach trees. MJ1: MJ100 mg L^{-1} , MJ2: MJ200 mg L^{-1} , SA1: SA150 mg L^{-1} , SA2: SA 300 mg L^{-1} . Different letters mean significant differences ($P \le 0.05$) for each column. Comparisons are between the control and each treatment.

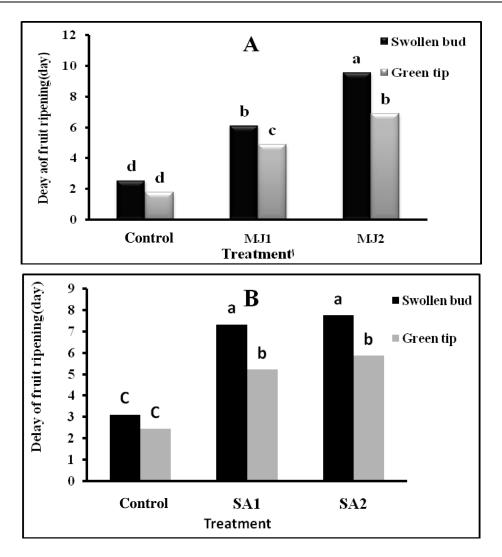


Fig. 4. Interactions of A:MJ, B:SA and spraying time (swollen bud and green tip stage) on delay of fruit ripening of 'Elberta' peach trees. MJ1: MJ100 mg L⁻¹ and MJ2: MJ 200 mg L⁻¹, SA1: SA150 mg L⁻¹, SA2: SA 300 mg L⁻¹. Different letters mean significant differences ($P \le 0.05$) for each column. Comparisons are between the control and each treatment.

MJ and SA are plant hormones that inhibit ethylene biosynthesis and delay senescence (Christelle et al., 2001; Gonzalez-Aguilar et al., 2000). SA has been shown to inhibit the conversion of ACC (1-aminocyclopropane-1-carboxylic acid) into ethylene by suppressing the activity of ACC oxidase (Serek, 2010). Exogenous applications of MJ and SA have been reported to delay the ripening of climacteric fruits (Serek, 2010; Ziosi et al., 2006; Ziosi et al., 2008). Both SA and its derivative acetyl SA (ASA) have been shown to inhibit ethylene production in (Raskin, cultured pear cells 1992). relationship However. the between jasmonates and ethylene during ripening is not well established (Miyamoto et al., 1997; Kondo et al., 2007). Ripening is a complex and genetically regulated phenomenon in which numerous endogenous and environmental factors must be correctly balanced, in order to obtain the best fruit quality (Bonghi et al., 1998; Bregoli et al., 2002; Torrigian et al., 2008). In climacteric fruits, ripening is ethylene mainly controlled by and interfering with ethylene biosynthesis, which has been well documented in peach by field and detached fruit experiments (Torrigiani et al., 2003; Ziosi et al., 2006; Torrigiani et al., 2008).

The natural derivative of jasmonic acid, MJ, and its synthetic analog n-ropyl dihydrojasmonate (PDJ) and salicylic acid (SA) were applied to peach fruit at different developmental stages under field conditions and their effects were evaluated at harvest on ethylene production and some fruit quality traits, and ripening fruit (Rohwer *et al.*, 2008). The results show

References

- Bonghi, C., L. Ferrarese, B. Ruperti, P. Tonutti, and A. Ramina.1998. Endo-β-1,4-glucanases are Involved in Peach Fruit Growth and Ripening, and Regulated by Ethylene. Physiol. Plant. 102:346-352.
- Bregoli, A.M., S. Scaramagli, G. Costa, E. Sabatini, V. Ziosi, S. Biondi, P. Torrigiani. 2002. Peach (*Prunus persica* L.) Fruit Ripening: Aminoethoxyvinylglycine (AVG) and Exogenous Polyamines Affect Ethylene Emission and Flesh Firmness. Physiol. Plant. 114:472-481.
- Brewer, R. F.1981. Frost Protections in Almond. p. 62- 70. *In* Micke, W.C., and N.F. Sommer (eds.) Almond Orchard Management. Publication 4092. Division of Agricultural Sciences, University of California, USA.
- 4. Buban, T., and I. Turi.1986. Delaying Bloom in Apricot and Peach Trees. Acta Hort. 192:57-64.
- Carlos, H. C. 1990. Effect of Fall Ethephon Applications on Bloom Delay, Flowering, and Fruiting of Peach and Prune. HortScience 4:426-428.
- Coneva, E., and J. Cline. 2009. Ethrel Delays Blossoming, Reduces Fruit Set, and Increases Fruit Size of 'Baby Gold 5' Peaches. Available at http://www.uoguelph. ca/plant/treefruit/outreach/ethrelposter.pdf (accessed December 2009).
- Coston, D.C., G.W. Krewer, E.T. Ekner, J.G. Williamson, and E.T. Sims. 1986. Chemical Treatment to Delay Bloom in Peach. J. Amer. Soc. Hort. Sci. 110:874-877.
- Chaplin, M. H., and M.N. Westwood.1980. Relationship of Nutritional Factors to Fruit Set. J. Plant. Nutr. 2:477-505.
- Charles, F.C., and O. Tanaka.1979. Effect of Day Lenght of the Ability of Salicylic Acid to Induce Flowering in the Long-Day Plant *Lemna gibba* G3 and the Short-Day Plant *Lemna paucicostata* 6746. Plant. Physiol. 64:421-424.

that MJ and SA caused fruit maturity delay (4-12 days) (Raskin, 1992; Rohwer *et al.*, 2008). So, in accordance with the results, MJ and SA can be recommended to delay bloom in peach and may be other stone fruits growing in cold climates. However, the present study is the first evidence of the effect of MJ and SA on bloom delay, flowering and fruiting of peach.

- 10. Christelle, M., F. Blanc, E.L. Claire, O. Besnard, M. Nicole, J.C. Baccou. 2001. Salicylic Acid and Ethylene Pathways are Differentially Activated in Melon Cotyledons by Active or Heat-Denatured Cellulase from *Trichodenna Zongibrachiatup*T. Plant. Physiol. 127:334-348.
- 11. Cleland, C.F., and A. Ajami.1974. Identification of the Flower-Inducing Factor Isolated from Aphid Honeydew as Being Salicylic Acid. Plant. Physio. 154:904-906.
- Cleland, C.F., O. Tanaka, and L.J. Feldman.1982. Influence of Plant Growth Substances and Salycilic Acid on Flowering and growth in the *Lemnaceae* (duckweeds). Aqua. Bot. 13:320.
- Coston, D.C., G.W. Krewer, T.E. Elkner, J.B. Williamson, and E.T. Sims.1985. Chemical Treatments to Delay Bloom in Peach. J. Amer. Soc. Hort. Sci. 110:874-877.
- 14. Crisosto, H.C., A.N.Miller, P.B. Lombard, and S. Robbins.1990. Effect of Fall Ethephon Applications on Bloom Delay, Flowering, and Fruiting of Peach and Prune. HortScience 25:426-428.
- 15. Ding, C. K., C.Y. Wang, K.C. Gross, and D.L. Smith. 2001. Reduction of Chilling Injury and Transcript Accumulation of Heat Shock Proteins in Tomato Fruit by Methyl Jasmonate and Methyl Salicylate. Plant. Sci. 161:1153–1159.
- Durner, E. F.1989. Cryoprotection of Deacclimating Peach Flower Buds by Ethephon Alteration of Pistil Carbohydrate Content. Cryobiology 26:290-296.
- Durner, E.F., and T. J. Gianfagna. 1988. Fall ethephon Applications Increases Peach Flower Bud Resistance to Low Temperature Stress. J. Amer. Soc. Hort. Sci. 113:404-406.
- 18. Durner, E.F., and T.J. Gianfagna. 1989. Ethephon Alters Dormant Peach Flower Bud

Carbohydrate and Water Content. Acta. Hort. 254:297-302.

- Durner, E.F., and T.J. Gianfagna. 1991. Ethephon prolongs dormancy and enhances supercooling in peach flower bud. J. Amer. Soc. Hort. Sci. 116:500-506.
- 20. Ebel, R.C., A. Caylor, J. Pitts, and B. Boozer. 1999. Effect of Ethrel on Bloom Delay, Harvest Date and Fruit Weight of 'Empress' Peach. Hort. Technol. 9:65-67.
- 21. Eetezaz, N., T. Hathout, S. Al, M. Al. 2011. Jasmonic Acid Elicits Oxidative Defense and Detoxification Systems in *Cucumis melo L.* Cells. Braz. Soc. Plant. Physiol. 23:161-174.
- 22. Gonza'lez-Aguilar, G.A., J. Fortiz, R. Cruz, R. Baez, and C.Y. Wang. 2000. Methyl Jasmonate Reduces Chilling Injury and Maintains Postharvest Quality of Mango Fruit. J. Agr. Food. Chem. 48:515-519.
- 23. Grijalva-Contreras, R. L., and M.Valenzuela-Ruiz. 1991. Influencia Del Ethrel Sobre El Retraso De La Floración En Almendro. p. 114. IV Congreso Nacional de la SOMECH. 18-23 August 1991. Universidad Autónoma Agraria Antonio Narro, Saltillo, Coahuila, México. Martínez-Téllez, J.J. 1988. El Cultivo Del Almendro. Folleto Técnico N° 4. 20 p. Sarh-Inifapcifapson- Cech.
- 24. Gross, D, Parthier B.1994. Novel Natural Substances Acting in Plant Growth Regulation. J. Plant Growth. Regul. 13:93-114.
- 25. Handro, W., C.M. Mello, M.A. Manzano, and E.I.S. Floh.1997. Enhancement of Stem Elongation and Flower Bud Regeneration by Salicylic Acid. Bras. Physiol. Veg. 9:139-142.
- 26. Hayat, S., and A. Ahmad. 2007. Salicylic Acid: a Plant Hormone. Springer, pp: 401
- Heitholt, J.J., J.H.Schmidt, and J.E. Mulrooney.
 2001. Effect of foliar-Applied Salicylic Acid on Cotton Flowering, Boll Retention and Yield. Materials and Methods. 46:105-109.
- Jabbarzadeh, Z., M. Khosh-Khui, and H. Salehi.
 2009. The Effect of Foliar-Applied Salicylic Acid on Flowering of African Violet. Austral. J. Basic. App. Sci. 3:4693-4696, 2009.
- 29. Javaheri, M., K. Mashayekhi, A. R. Dadkhah, and F. Zaker Tavallaee. 2012. Effects of Salicylic Acid on Yield and Quality Characters of Tomato Fruit (*Lycopersicum esculentum* Mill.). Inter. J. Agr. Crop. Sci. 4: 1184-1187,
- 30. John, P., D. Elano-Frier, O. Norma, A. Martinz-Gallardo, O.D.M. Vega, D. Manuel, S. Araiza,

R. Elva, J. Barbosa, A. Torres, P. Varga, and A. Borodanenko. 2004. The Effect of Exogenous Jasmoic Acid on Induced Resistance and Productivity in Amaranth (*Amaranthus hypochondriacus*) is Influenced by Environmental Conditions. J. Chem. Ecol. 30:1001-1034.

- 31. Karlidag, H., E. Yildirim, and M. Turan. 2009. Exogenous Application of Salicylic Acid Affects Quality and Yield of Strawberry Grown under Anti-Frost Heated Greenhouse Conditions. J. Plant. Nut. Soil. Sci.172: 270-276.
- 32. Kondo, S., A. Tomyiama, and H. Seto. 2000. Changes of Endogenous Jasmonic Acid and Methyl Jasmonate in Apples and Sweet Cherries during Fruit Development. J. Amer. Soc. Hort. Sci. 125:282-287.
- 33. Kondo, S., H. Yamada, and S. Setha. 2007. Effects of Jasmonates Differed at Fruit Ripening Stages on 1-aminocyclopropane-1-carboxylate (ACC) synthase and ACC oxidase Gene Expression in Pears. J. Amer. Soc. Hort. Sci. 132: 120-125.
- 34. Korkmaz, A., M. Uzunlu, and A.R. Demirkiran. 2007. Treatment with Acetyl Salicylic Acid Protects Muskmelon Seedlings Against Drought Stress. Acta. Physiol. Plant. 29:503–508.
- 35. Miyamoto, K., M. Oka, and J. Ueda. 1997. Update on the Possible Mode of Action of the Jasmonates: Focus on the Metabolism of Cell Wall Polysaccharides in Relation to Growth and Development. Physiol. Plant. 100: 631-638.
- 36. Probsting, E.L., and H.H. Mills. 1973. Bloom Delay and Frost Survival in Ethephon-Treated Sweet Cherry. HortScience 8:46-47.
- Raskin, I.1992. Role of Salicylic Acid in Plants. Annu. Rev. Plant. Physiol. Plant. Mol. Biol. 43:439-463.
- 38. Rasori, A., B. Ruperti, C. Bonghi, P. Tonutti, and A. Ramina. 2002. Characterization of Two Putative Ethylene Receptor Genes Expressed during Peach Fruit Development and Abscission. J. Exp. Bot. 53:2333-2339.
- 39. Rohwer, C. L., and J.E. Erwin. 2008. Horticultural Applications of Jasmonates: A Review. J. Hort. Sci. Biotechnol. 83:283–304.
- 40. Sasaki, H., K. Ichimura ,K. Okada, and M. Oda. 1998. Freezing Tolerance and Soluble Sugar Content Affected by Water Stress during Cold Acclimation and Deacclimation in Cabbage Seedlings. Scientia Hort. 76:161-169.

- 41. Serek, M. 2010. Does Salicylic Acid Affect the Post-Harvest Characteristics of *Campanula carpatica*? Gartenbauwissenschaft 57:112-114.
- 42. Sloan, R. C., and F.B. Matta. 1996. Peach Bloom Delay and Tree Responses to Fall Applications of Ethephon. Mississippi Agricultural and Forestry Experiment Station Bulletin. 1055. 9 p.
- 43. Sekozawa, S., H. Gemma, and S. Iwahori. 2003. Cold Tolerance in Kousui Japanese Pear and Possibility for Avoiding Frost Injury by Treatment with n-Propyl Dihydrojasmonate. HortScience 38:288–292.
- 44. Torrigiani, P., A.M. Bregoli, V. Ziosi, and G. Costa. 2008. Molecular and biochemical Aspects Underlying Polyamine Modulation of Fruit Development and Ripening. Stewart Postharvest Rev. 2:10.
- 45. Trainotti, L., C. Bonghi, F. Ziliotto, D. Zanin, A. Rasori, G. Casadoro, A. Ramina, and P. Tonutti. 2006. The Use of Microarray μPEACH1.0 to Investigate Transcriptome Changes during Transition from Pre-climacteric to Climacteric Phase in Peach Fruit. Plant. Sci. 170:606-613.
- 46. Trainotti, L., D. Zanin, and G. Casadoro. 2003. A Cell-Oriented Genomic Approach Reveals a New and Unespected Complexity of the Softening in Peaches. J. Exp. Bot. 54:1821-1832.

- 47. Wasternack, C. 2007. Jasmonates, an Update on Biosynthesis, Signal Transduction and Action in Plant Stress Response, Growth and Development. Ann. Bot. 100:681-697.
- Webster, A. D. 1984. Plant Growth Regulator Sprays to Delay Blossoming of 'Victoria' Plum. J. HortScience 59:377-386.
- 49. Westwood,, M. N. 1993. Temperate Zone Pomology, Freeman and Co Timer press. Organ. 482p.
- 50. Yang, J. H., Y. Gao, Y. M. Li, X.H. Qi, and M.F. Zhang. 2008. Salicylic Acid-Induced Enhancement of Cold Tolerance Through Activation of Antioxidative Capacity in Watermelon. Scientia Hort. 118:200-205.
- 51. Ziosi, V., C. Bonghi, A.M. Bregoli, L. Trainotti, S. Biondi, S. Setha, S. Kondo, G. Costa and P. Torrigiani. 2008. Jasmonate-induced Transcriptional Changes Suggest a Negative Interference with the Ripening Syndrome in Peach Fruit. J. Exp. Bot. 25-31.
- 52. Ziosi, V., A.M. Bregoli, C. Bonghi, T. Fossati, S. Biondi, G. Costa, and P. Torrigiani. 2006. Transcript Levels of Ethylene Perception and Biosynthesis Genes as Altered by Putrescine, Spermidine and Aminoethoxyvinylglycine (AVG) during the Course of Ripening in Peach Fruit (*Prunus persica* L. Batsch). New Phytol. 172:229-238.